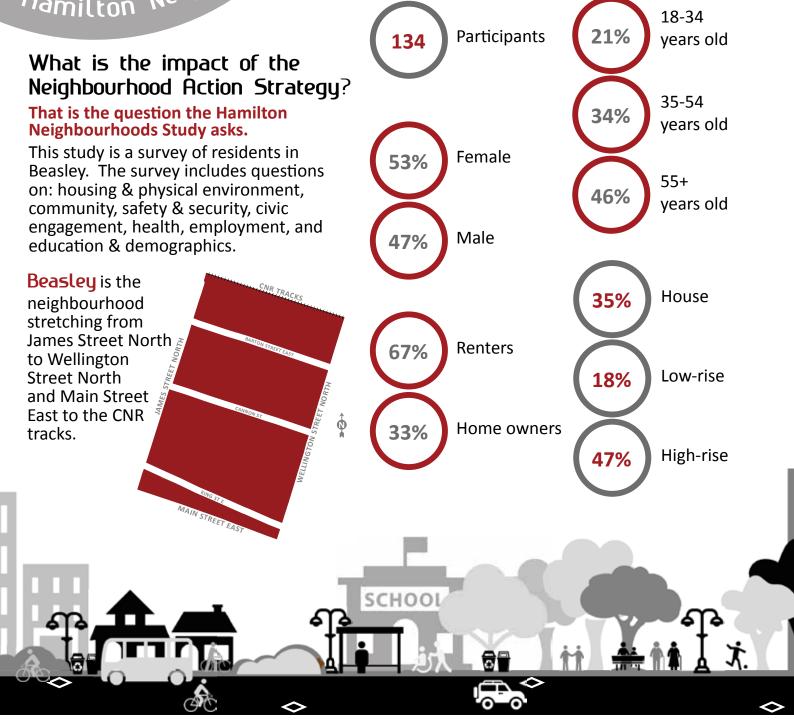
2016 Follow-up report BEASLEY neighbourhood Hamilton Neighbourho

Appendix B to Report CES15052(a) Page 1 of 12

As part of a McMaster research study, we did surveys with Beasley, Keith, McQuesten, Rolston, Stinson and Stipley Here are some highlights. You can also view the full report at: **crunch.mcmaster.ca/hnstudy.**

Who we talked to in Beasley:









Below shows the changes in answers to the same survey questions, two years apart. A change is categorized as an increase or decrease of 5% or more.

	Improved	No change	Got worse
Satisfaction with home and neighbourhood		х	
Neighbourhood as a place to raise a child		х	
Feels safe outside at night		Х	
Feels safe outside during the day and in home at night		х	
Children are safe when walking to and from school	Х		
It is very important to live in this neighbourhood	X		
People in neighbourhood are friendly	X		

Neighbourhood Concerns

We asked participants to indicate if certain issues were a problem in their neighbourhood. The table below shows the changes in issues identified as 'a serious problem' in


the neighbourhood.	Improved	No change	Got worse
Drug dealing and/or use	X		
Litter in the streets	Х		
Sex work	X		
Poor air quality	Х		
Poor air quality	Х		
Vandalism, graffiti	X		
Traffic and road safety		Х	
Rundown or boarded up properties		х	

Get Involved With Beasley!

If you'd like to find out more or get involved in your neighbourhood, contact: Beasley Neighbourhood

Association

Meets from 7-9pm on the second Wednesday of each month at Beasley Community Centre, 145 Wilson Street.



Please note, this phase of the study is over. There may be future phases. Thank you to our research participants for their time and contributions.

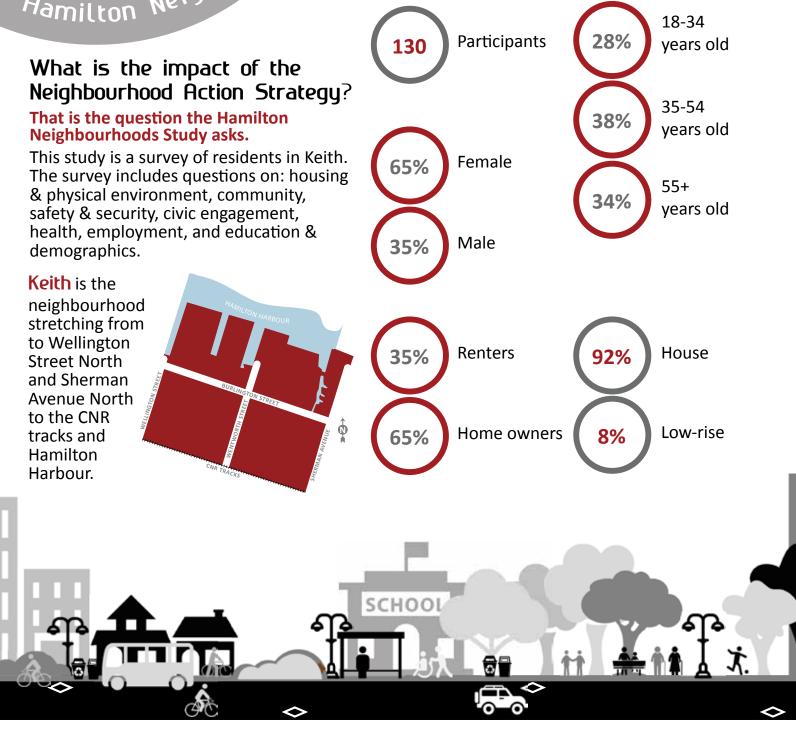


2016 Follow-up report KEITH neighbourhood Mamilton Neighbourhood

Appendix B to Report CES15052(a) Page 3 of 12

As part of a McMaster research study, we did surveys with Beasley, Keith, McQuesten, Rolston, Stinson and Stipley Here are some highlights. You can also view the full report at: **crunch.mcmaster.ca/hnstudy.**

Who we talked to in Keith:









Below shows the changes in answers to the same survey questions, two years apart. A change is categorized as an increase or decrease of 5% or more.

	Improved	No change	Got worse
Satisfaction with home and neighbourhood	X		
Neighbourhood as a place to raise a child	X		
Feels safe outside during the day		Х	
Feels safe outside at night and in home at night	X		
Children are safe when walking to and from school	Х		
Sense of pride in the neighbourhood	X		
People in neighbourhood are friendly		X	

Neighbourhood Concerns

We asked participants to indicate if certain issues were a problem in their neighbourhood. The table below shows the changes in issues identified as 'a serious problem' in

the neighbourhood.	Improved	No change	Got worse
Poor air quality		Х	
Lack of places to shop		Х	
Traffic and road safety		Х	
Litter in the streets		х	
Drug dealing or use		Х	
Vandalism, graffiti	Х		
Rundown or boarded up properties		х	

Get Involved With Keith!

If you'd like to find out more or get involved in your neighbourhood, contact:

Keith Community Hub

Meets from 6-8pm on the first Thursday of each month at Eva Rothwell Centre, 460 Wentworth Street North. Dinner and childcare is available.



Please note, this phase of the study is over. There may be future phases. Thank you to our research participants for their time and contributions.

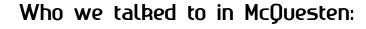


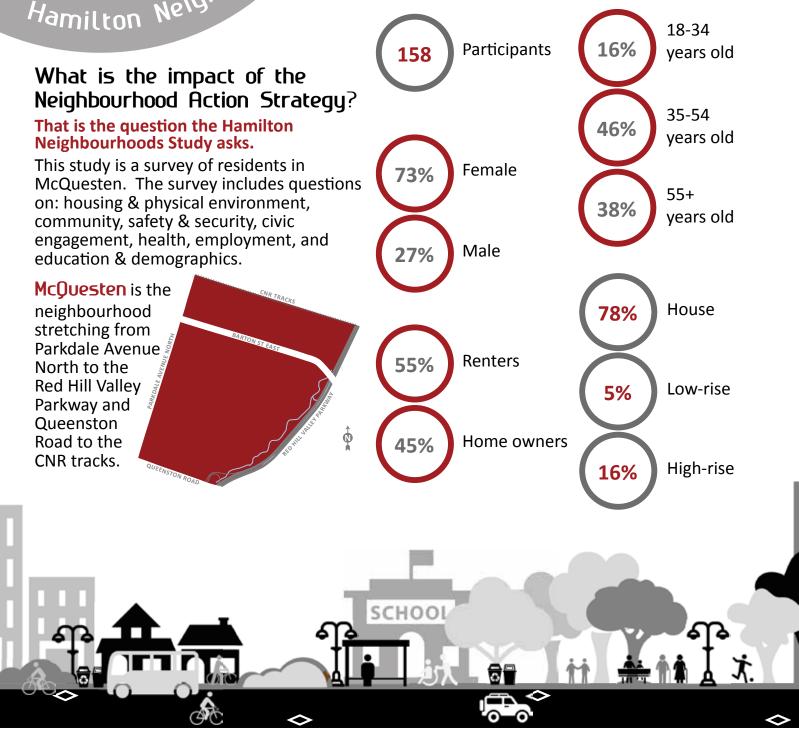
This research was funded in part by the Ontario Ministry of Health and Long-Term Care. The views expressed are those of the researchers, not the Government of Ontario, or the Ministry of Health and Long-Term Care.

2016 Follow-up report **MCQUESTEN** neighbourhood Hamilton Neighbourho

Appendix B to Report CES15052(a) Page 5 of 12

As part of a McMaster research study, we did surveys with Beasley, Keith, McQuesten, Rolston, Stinson and Stipley Here are some highlights. You can also view the full report at: **crunch.mcmaster.ca/hnstudy.**











Below shows the changes in answers to the same survey questions, two years apart. A change is categorized as an increase or decrease of 5% or more.

	Improved	No change Got worse
Satisfaction with home	X	
Satisfaction with neighbourhood		Х
Feels safe outside during the day, at night and in home at night.		x
Neighbourhood as a place to raise a child	Х	
Sense of pride in the neighbourhood	X	
People in neighbourhood are friendly		Х

Neighbourhood Concerns

We asked participants to indicate if certain issues were a problem in their neighbourhood. The table below shows the changes in issues identified as 'a serious problem' in

the neighbourhood.	Improved	No change	Got worse
Drug dealing and/or use		Х	
Vandalism, graffiti	Х		
Traffic and road safety		Х	
Teenagers/youth hanging around on the streets	х	х	
Poor air quality	X		
Lack of entertainment	Х		
People being attacked or harassed		x	

Please note, this phase of the study is over. There may be future phases. Thank you to our research participants for their time and contributions.

Get Involved With McQuesten!

If you'd like to find out more or get involved in your neighbourhood, contact:

McQuesten Connection

Meets from 6:30-8:30pm on the second Monday of each month at St. Helen's Centre, 785 Britannia Avenue.



http://mcquestenconnect. wix.com/connections



Follow: @McQuestenConnec

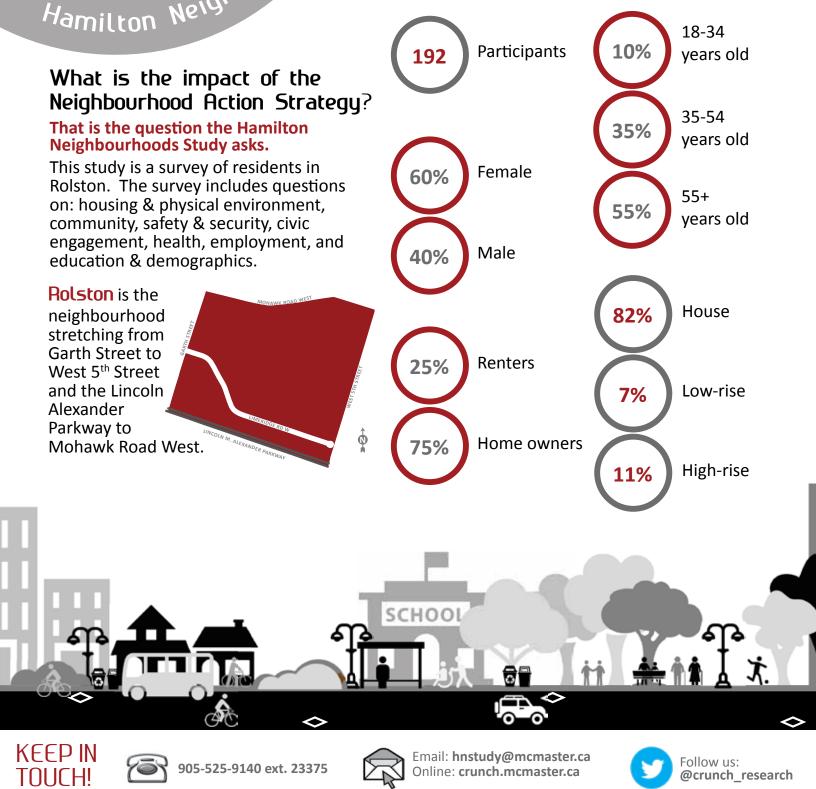


2016 Follow-up report ROLSTON neighbourhood Hamilton Neighbourhood

Appendix B to Report CES15052(a) Page 7 of 12

As part of a McMaster research study, we did surveys with Beasley, Keith, McQuesten, Rolston, Stinson and Stipley Here are some highlights. You can also view the full report at: **crunch.mcmaster.ca/hnstudy.**

Who we talked to in Rolston:



Below shows the changes in answers to the same survey questions, two years apart. A change is categorized as an increase or decrease of 5% or more.

	Improved	No change	Got worse
Satisfaction with home and neighbourhood		х	
Neighbourhood as a place to raise a child		х	
Feels safe outside at night		Х	
Feels safe outside during the day and in home at night		х	
Children are safe when walking to and from school	X		
Sense of pride in the neighbourhood		х	
People in neighbourhood are friendly		Х	

Neighbourhood Concerns

We asked participants to indicate if certain issues were a problem in their neighbourhood. The table below shows the changes in issues identified as 'a serious problem' in

the neighbourhood.	Improved	No change	Got worse
Traffic and road safety	X		
Litter in the streets	X		
Vandalism, graffiti	×		
Lack of entertainment	X		
Noise from traffic	×		
Lack of places to shop		Х	
Drug dealing or use		Х	
Problems with dogs		Х	

Get Involved With Rolston!

If you'd like to find out more or get involved in your neighbourhood, contact:

Rolston Neighbourhood

Meets from 7-9pm on the third Tuesday of each month. Contact for location.



Online: rolston.planning.team@ gmail.com



Like: Rolston Neighbourhood

Please note, this phase of the study is over. There may be future phases. Thank you to our research participants for their time and contributions.

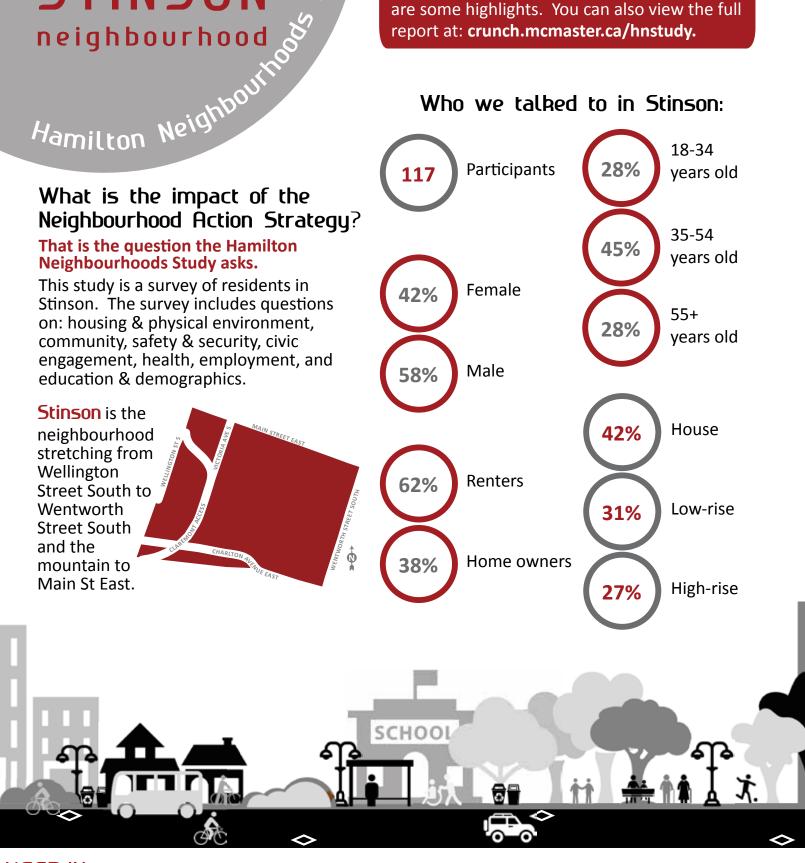


2016 Follow-up report **STINSON**

Appendix B to Report CES15052(a) Page 9 of 12

As part of a McMaster research study, we did surveys with Beasley, Keith, McQuesten, Rolston, Stinson and Stipley Here are some highlights. You can also view the full report at: crunch.mcmaster.ca/hnstudy.

Who we talked to in Stinson:









Below shows the changes in answers to the same survey questions, two years apart. A change is categorized as an increase or decrease of 5% or more.

	Improved	No change	Got worse
Satisfaction with home and neighbourhood	X		
Neighbourhood as a place to raise a child	Х		
Feels safe outside at night	Х		
Feels safe outside during the day and in home at night		x	
Children are safe when walking to and from school			x
Sense of pride in the neighbourhood	Х		
People in neighbourhood are friendly		X	

Neighbourhood Concerns

We asked participants to indicate if certain issues were a problem in their neighbourhood. The table below shows the changes in issues identified as 'a serious problem' in

the neighbourhood.	Improved	No change	Got worse
Drug dealing and/or use	X		
Sex work	Х		
Vandalism, graffiti	Х		
Litter in streets		Х	
Poor air quality	Х		
Traffic and road safety		Х	
Lack of entertainment		Х	
Lack of places to shop		Х	

Please note, this phase of the study is over. There may be future phases. Thank you to our research participants for their time and contributions.

Get Involved With Stinson!

If you'd like to find out more or get involved in your neighbourhood, contact:

Stinson Community Association

Meets from 7-9pm on the second Thursday of each month at Central Memorial Recreation Centre, 93 West Avenue South.



Like: Stinson Community Association

Follow: @Stinson_HamOnt



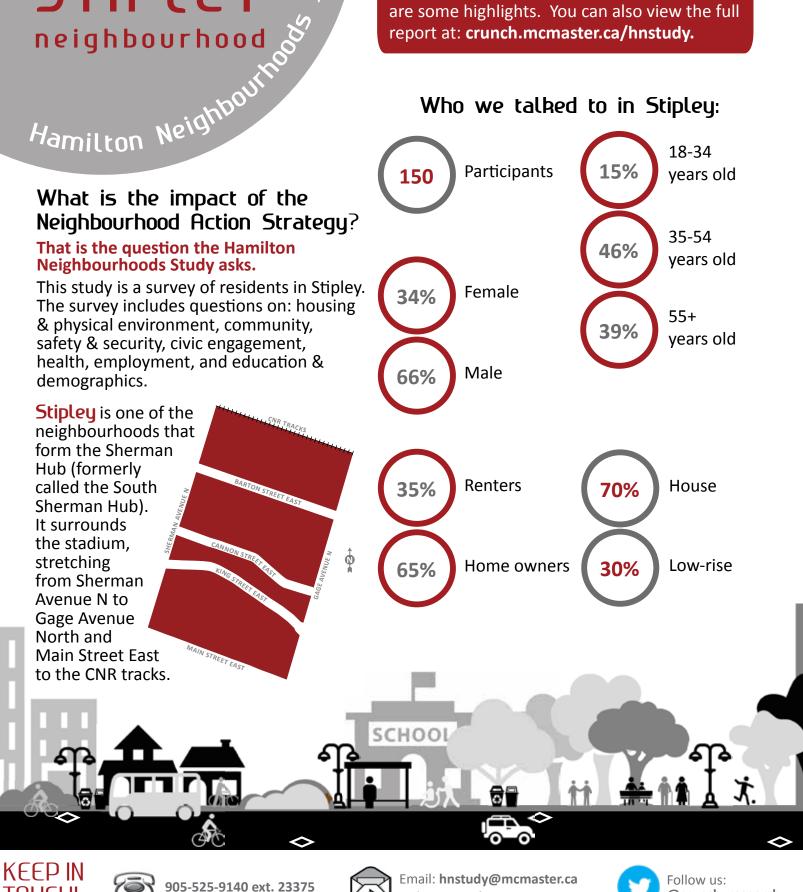
2016 Follow-up report STIPLEY

TOUCH!

Appendix B to Report CES15052(a) Page 11 of 12

As part of a McMaster research study, we did surveys with Beasley, Keith, McQuesten, Rolston, Stinson and Stipley Here are some highlights. You can also view the full report at: crunch.mcmaster.ca/hnstudy.

Who we talked to in Stipley:



Online: crunch.mcmaster.ca

@crunch research

Below shows the changes in answers to the same survey questions, two years apart. A change is categorized as an increase or decrease of 5% or more.

	Improved	No change	Got worse
Satisfaction with neighbourhood	X		
Neighbourhood as a place to raise a child		х	
Feels safe outside at night	X		
Feels safe outside during the day and in home at night		х	
Children are safe when walking to and from school	X		
Sense of pride in the neighbourhood	X		
People in neighbourhood are friendly		Х	

Neighbourhood Concerns

We asked participants to indicate if certain issues were a problem in their neighbourhood. The table below shows the changes in issues identified as 'a serious problem' in the neighbourhood.

the neighbourhood.	Improved	No change	Got worse
Sex work	X		
Drug dealing or use	X		
Vandalism, graffiti	X		
Traffic and road safety	X		
Poor air quality		Х	
Litter in the streets	X		
Lack of entertainment		Х	
Noise from traffic		Х	

Get Involved With Stipley!

If you'd like to find out more or get involved in your neighbourhood, contact:

The Sherman Hub

Meets from 7-9pm on the first Monday of each month at Tim Hortons Field, 64 Melrose Avenue.



Please note, this phase of the study is over. There may be future phases. Thank you to our research participants for their time and contributions.

