



NPCA 2020 Budget Presentation

January 21, 2020 – General Issues Committee

Chandra Sharma MCIP RPP CAO/Secretary Treasurer

Lise Gagnon CPA CGA
Director of Corporate Services





Presentation Outline

- Introduction and Context
- Alignment with City of Hamilton Priorities
- 2019 Program Outcomes and Future Priorities
- 2020 Financials



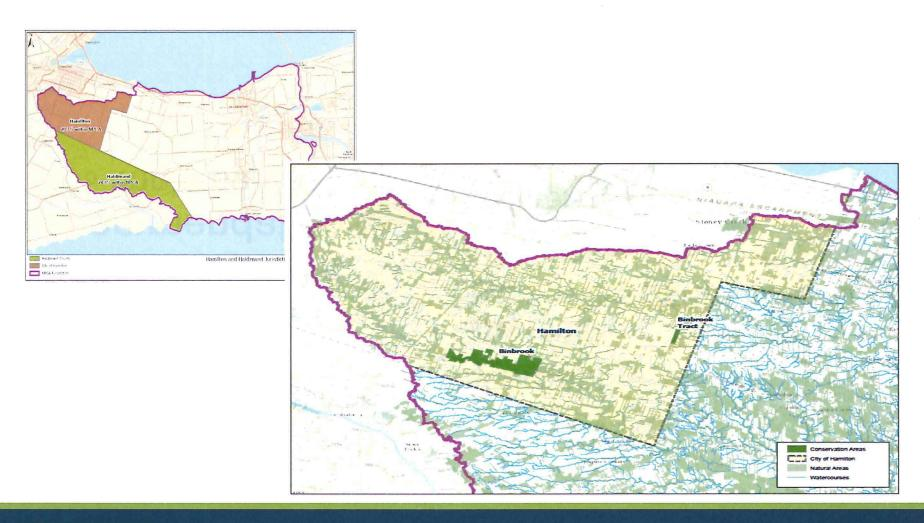
Progress on Auditor General's Recommendations (80% implemented)

Key areas:

- Governance: Board of Directors, Operations
- Human Resources
- Procurement
- Planning and Enforcement
- Flood Plain Mapping
- Land Acquisition Criteria



NPCA Jurisdiction (2,500ha)





Hamilton Strategic Plan Objectives and NPCA's Supporting Programs

HAMILTON

PROSPERITY AND GROWTH

CLEAN AND GREEN BUILT ENVIRONMENT AND INFRASTRUCTURE CULTURE AND DIVERSITY

- Planning
- Tourism Development
- Cultural Development
- Forestry
- Regulate Floodplains
- Water Quality
- · Parks and Green Space
- Permits
- Heritage Resource and Real Property Management
- Recreation Facilities, Products and Services
- Source Water Protection
- Recreation Facilities, Products and Services
- Tourism Development

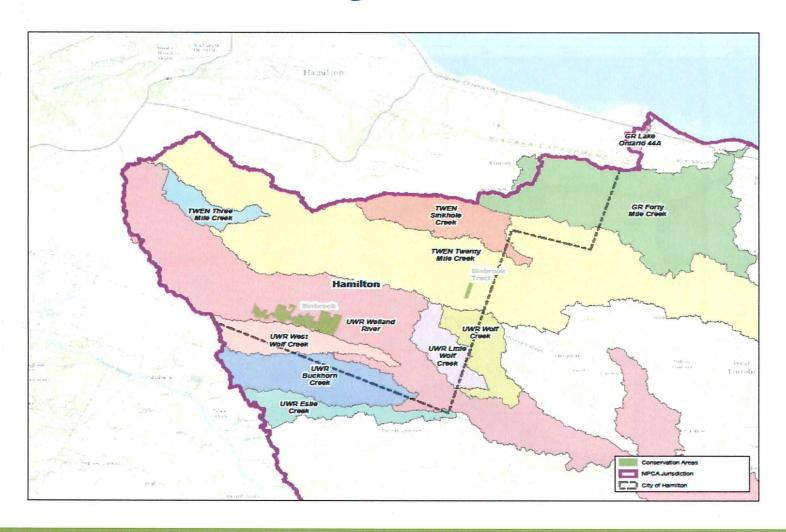
NPCA



2019 Program OutcomesWatershed Management



Watershed Management





Flood Plain Mapping Updates





Flood Forecasting and Warning

22 Flood Bulletins Issued





Flood Forecasting and Warning Public Communication



- First Conservation Authority to implement the Alertable Flood Warning App
- Now advising the public on potential flooding threats, directly to their devices!

Watershed Planning





Environmental Monitoring and Data Management

2 Climate Stations

11 Surface Water Quality Sites

3 Stream Gauges

5 Ground Water Sites







Planning, Permits and Compliance



352 Planning/NEC Applications and Building Permit Reviews

- 82% in Niagara Region
- 12% in Hamilton
- 6% Haldimand

282 Permits Issued

- 90% in Niagara Region
- 6% in Hamilton
- 4% Haldimand

13 Compliance Occurrences (Hamilton)

- 13 Complaints
- 4 Violations

Watershed Restoration

(Entire Jurisdiction)

NPCA Restoration Program



44 Landowner Site Visits



815 m³ of Manure Stored



8191.5 m² of Riparian Restoration

31.6

ha reforested

2.37

ha of wetland created

57,817

trees planted

1,019

shrubs planted


1,806

herbaceous plants planted



2019 Program Outcomes Conservation Parks – Land Operations





Binbrook Conservation Area A Flagship Destination

- 928 acres or 376 hectares
- Lake Niapenco
- Welland River headwaters
- Recreation park with pavilions, beach, splash pad, store, playground
- Activities and events: Tree Top
 Trekking, Fun Splash, wakeboarding,
 waterfowl hunting, ice fishing and spring
 fishing derby's



Binbrook CA Program Outcomes

Tourism, Recreation, Cultural, and Education Programing for Residents









16,539

Guests in first season

Top
International
Attractions Industry
Award

250

Anglers & Families fishing at Binbrook C.A.

Mudgirl

10,000

Visitors at Binbrook C.A.

Movie on the Water at Binbrook C.A.

700 Visitors



2019 Program Outcomes Engagement and Education



Education and Engagement





Students
Engaged in Outdoor
Education across
NPCA jurisdiction

4,300





Niagara Peninsula Hawkwatch

12,828

Raptors counted by volunteer citizen scientists

St. Johns C.A. Trout Opening

200+ Visitors
FAMILY FISHING TRADITION





2019 Partnerships























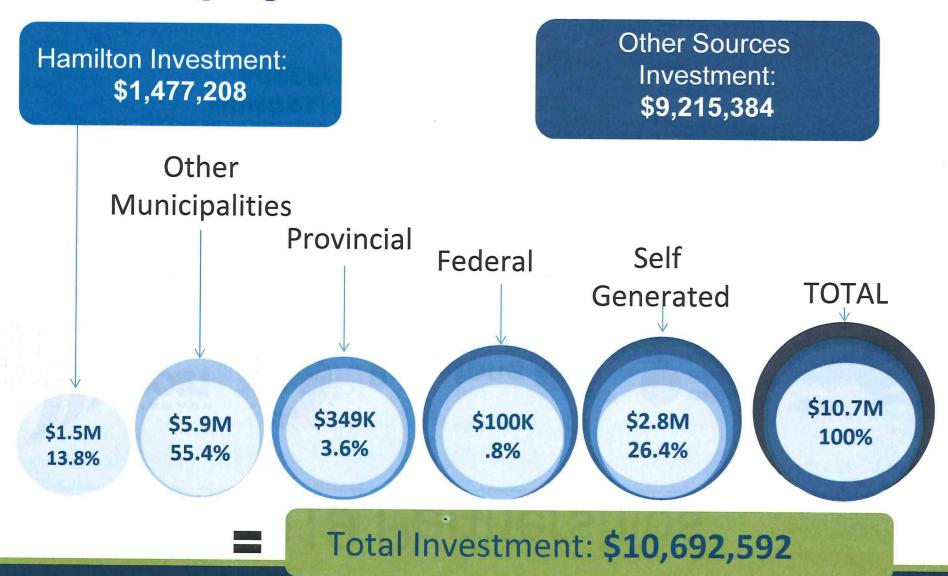








Leveraging Your Funds





2020 Priorities

- Complete and satisfactory delivery of AG's recommendations;
- Capital Asset Management Plan (state of good repair);
- · Operational efficiencies through improved information management;
- Conservation Area land improvements for improved visitor experience;
- Ongoing restoration priorities;
- Natural heritage/watershed priorities mapping based on sound science;
- Continued watershed monitoring and data analysis to support planning and growth; and
- Community engagement and education programing.



NPCA Financials 2020 Operating and Capital Budgets





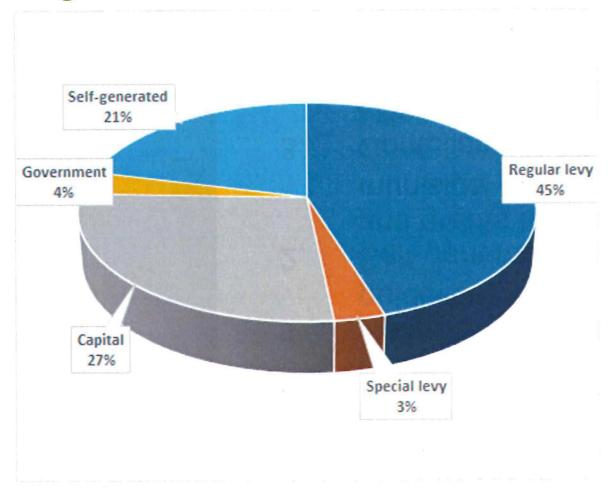
2020 Budget Highlights

- Respect for 2% levy guideline;
- 2. Self-generated revenues and grants to leverage municipal funding;
- Compliance and operating efficiencies to address
 AG's recommendations; and
- 4. Long term capital planning.



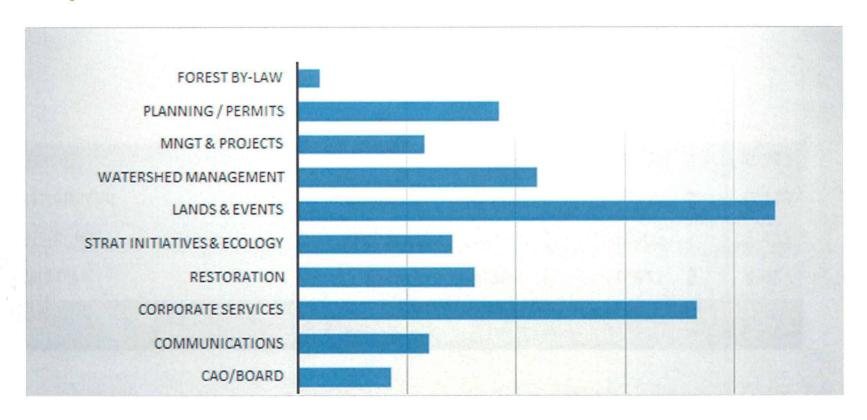
NPCA 2020 Draft Consolidated Budget

Funding sources





NPCA 2020 Draft Consolidated budget Expenses





Municipal Levy Apportionment 2020

高等有效型等等的基础和等	2020 CVA *	Regular	Special	
	% Apportionment	Levy	Levy	TOTAL
Niagara	77.24%	\$ 4.706	\$ 0.221	\$ 4.927
Hamilton	20.91%	\$ 1.274	\$ 0.203	\$ 1.477
Haldimand	1.85%	\$ 0.113	\$ -	\$ 0.113
TOTAL	100.00%	\$ 6.093	\$ 0.424	\$ 6.517

^{*} Current Value Assessment (MPAC data)



NPCA 2020 Draft Consolidated Budget Hamilton

	2019 Approved		2020 Proposed		2% Variance Council Guideline	
General Levy	\$ 1.325	\$	1.274	-\$	0.051	
Special Levy	\$ 0.123	\$	0.203	\$	0.080	
TOTAL	\$ 1.448	\$	1.477	\$	0.029	



2020 Capital Pressures



Binbrook Conservation Area

Increased public usage of this green space has resulted in the need for significant infrastructure upgrades (septic and water system) to continue to meet demand and address health and safety issues.

Recommendation

NPCA is requesting consideration of debt financing in the amount of \$1.776M to address this unfunded capital pressure.





