

2023 OPERATING BUDGET OVERVIEW

Review of Recent Budgets

Proposing 3.5% Increase for 2023 = \$1,151,341

2022 Highlights and Looking Ahead

Acknowledgements







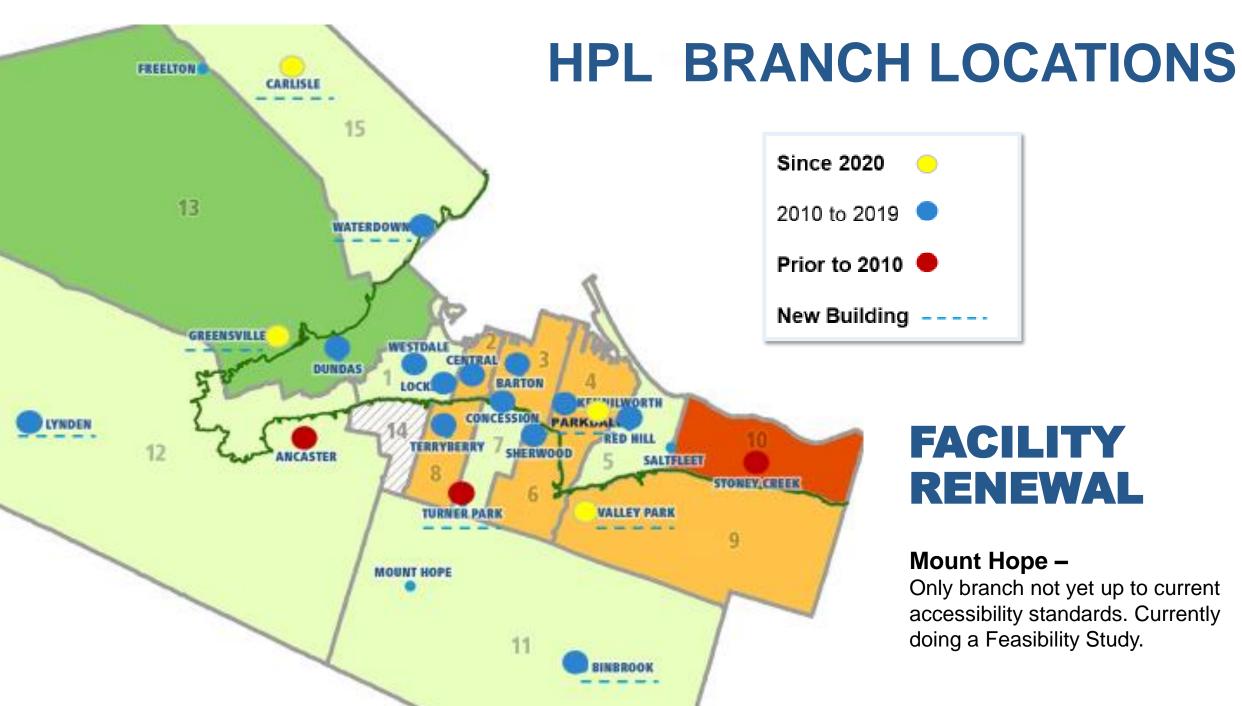




ABOUT HPL

- 23 Branches and 2 Bookmobiles
- 1 in 4 Hamiltonians are Active Members
- 3 Million+ Visits Per Year
- 7 Million Items Circulated Annually
- Over 300 Public Computers
- Free Wi-Fi





2010 to 2019 Prior to 2010 New Building ----

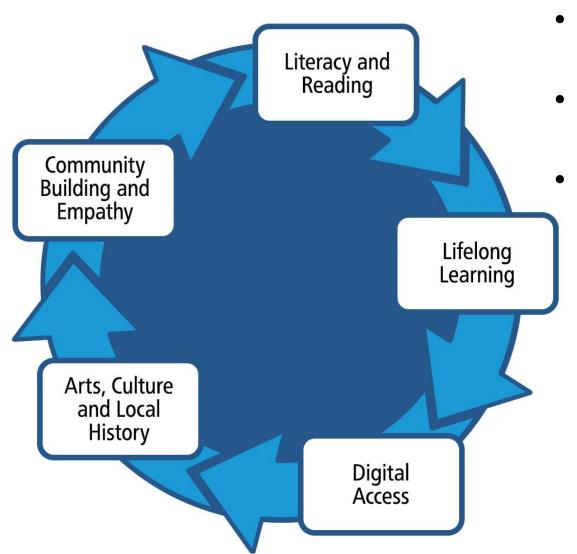
FACILITY RENEWAL

Mount Hope -

Only branch not yet up to current accessibility standards. Currently doing a Feasibility Study.



CORE ACTIVITIES BUILT AROUND OUR VALUES



- Intellectual Freedom is a Human Right
- HPL'S Mission: Freedom to Discover
 - **Libraries Adapt to Changing Needs**

Focus of the Organization for Economic Cooperation and Development's (OECD) Survey of Adult Skills:

- 1. Literacy
- 2. Numeracy
- 3. Digital Problem Solving



SURVEY RESULTS SATISFACTION

Satisfied is defined as 5 or higher on Likert 7 point scale.

SATISFIED

Quality of HPL

91%

SATISFIED

Cleanliness and **Attractiveness** 92%

SATISFIED

Helpfulness of Library **Staff**

91%

SATISFIED

Knowledge of Library **Staff**

ROOM FOR IMPROVEMENT

Satisfied with eBook Selection Satisfied with Print on the Go

69% Satisfied with Recent DVDs/CDs

Satisfied with **Programs**



SURVEY RESULTS

NEARLY 5,000 RESPONSES

Agreement is defined as 5 or higher on Likert 7 point scale.

AGREE

Libraries are important for the community 96%

AGREE

Libraries support lifelong learning

AGREE

Libraries are a trustworthy source of information

93% AGREE

> I really like using **public libraries** in Hamilton

SHIFTING **VALUES**

82% Agree that libraries play an important role in Truth and Reconciliation

Agree that HPL should be a community resource that supports diverse opinions and perspectives

Agree that libraries should preserve local history





2023 OPERATING BUDGET AND RECENT HISTORY

2023 Budget Request: 3.5% Increase

Total = \$1,151,341

BUDGET YEAR	DIRECTION	LIBRARY
2014	0.0%	0.2%
2015	_	1.5%
2016	1.0%	1.0%
2017	1.8%	1.8%
2018	1.5%	1.8%
2019	_	2.4%
2020	2.0%	2.5%
2021	2.0%	1.5%
2022	2.0%	2.0%
2023	_	3.5%

FREEDOM TO DISCOVER



2023 BUDGET OVERVIEW

EMPLOYEE-RELATED COST

MATERIAL AND SUPPLY

BUILDING AND GROUND

RESERVES / RECOVERIES

VEHICLE EXPENSES

COST ALLOCATIONS

FEES AND GENERAL

GRANTS AND SUBSIDIES

CONTRACTUAL

FINANCIAL

Revenue

RESERVES

Net Levy

Expense

N 2022 Budget

34,530,374

23,099,408

3,751,280

108,541

2,604,130

1,696,770

2,495,188

399,637

375,420

(380,940)

(160,000)

(1,820,390)

(1,279,450)

32,709,984

2023 Budget Submission

35,733,855

24,215,099

3,721,840

2,014,610

1,721,770

3,183,928

411,164

375,420

(383,080)

(200,000)

(1,289,450)

33,861,325

(1,872,530)

90,024

2023 Budget Submission

vs. 2022 Budget

1,203,481

1,115,691

(29,440)

(18,516)

(589,520)

25,000

688,740

11,527

(52,140)

(2,140)

(10,000)

(40,000)

1,151,341

3.5%

4.8%

(0.8%)

(17.1%)

(22.6%)

1.5%

27.6%

2.9%

— %

2.9%

0.6%

0.8%

25.0%

3.5%



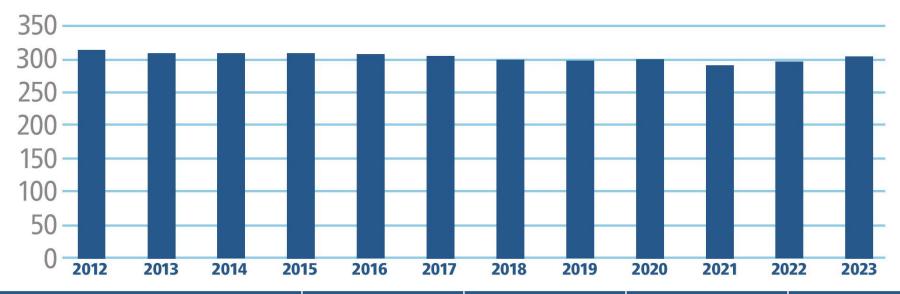
2023 BUDGET DRIVERS

PRESSURES	POSITIVE DRIVERS
Salaries, Wages, Benefits \$1,093,000 COLA, salary, wages, benefits	Increase in Gapping \$110,000 Expected vacancies during year.
Change to OMERS Opt-in Eligibility \$132,000 Increase in city-wide insurance premiums.	Use of Reserve Funding \$200,000 Using recent surpluses to offset budget impacts.
	Improved Technology Shift to Higher-Value Work Control of FTE.



CONTROL OF STAFFING LEVELS

2012	2013	2014	2015	2016	2017	2018	2019	2020	2021	2022	2023
314	309	309	309	306	305	299	298	299	291	297	304



	2020	2021	2022	2023		
Weekly Open Hours	1,071	1,148	1,314	1,386		
Full Time Equivalent Staff	299	291	297	304		
Full Time Headcount	156	157	160	165		
Part Time Headcount	113	112	121	121		
Pages Headcount	Varies - Currently at about 130 Pages					





SUPPORTING THE COMMUNITY DURING COVID-19



hpl.ca/vaccine-clinics

HPL provided as many Library services as it safely could and made supporting the City's COVID-19 pandemic response a high priority.

Several branches hosted clinics where more than **10,000 COVID-19 vaccines** were administered.

Staff also printed and laminated vaccine certificates for the public.











FACILITY RENEWAL – 2022 BRANCH OPEN HOUSES

As COVID-19 restrictions lifted, HPL celebrated renovations at Valley Park, Greenville and Carlisle on Saturday July 9.

Parkdale celebrated it's first birthday July 14.





MORE CONSISTENCY ACROSS THE SYSTEM

Target Open Hours - No More Weekday Closures

	Mon	Tue	Wed	Thu	Fri	Sat	Sun	Total Hours/ Week
Central*	8-9	8-9	8-9	8-9	8-6	8-5	12-5	76
Regional Branches	9-8	9-8	9-8	9-8	9-6	9-5	1-5	65
Community Branches	9-7	9-7	9-7	9-7	9-6	9-5		57
Rural – Extended Access	8-8	8-8	8-8	8-8	8-6	9-5		66
Rural – No Extended Access	varies	varies	varies	varies	1-6	12-5		30

^{*}Central: Currently opens 9am; 8am opening coming in 2023 as is 9pm closing M-T, currently 8pm.



EXPANDED OPEN HOURS

300+ More Open Hours Each Week

Branch	Before	After	Increase	Branch	Before	After	Increase
Ancaster	51	57	6	Mount Hope	18	29	11
Barton	43	57	14	Parkdale		57	57
Binbrook	51	57	6	Red Hill	60	65	5
Carlisle	32	66	34	Saltfleet	48	57	9
Central	69	76	7	Sherwood	48	57	9
Concession	43	57	14	Stoney Creek	48	57	9
Dundas	60	65	5	Terryberry	55	65	10
Freelton	60	66	6	Turner Park	63	65	2
Greensville	17	66	49	Valley Park	47	65	18
Kenilworth	43	57	14	Waterdown	55	65	10
Locke	35	57	22	Westdale	56	57	1
Lynden	60	66	6	TOTAL			324



AFTER HOURS STUDY HALLS

- Many residents face challenges studying at home, including having access to the internet, adequate bandwidth and a computer.
- First offered at Terryberry in 2015; soon followed by Red Hill. Open Monday-Thursday 9pm-Midnight for quiet, independent study.

Location	Study Hall Hours	Days Per Week	Hours Per Week
Dundas	8pm to midnight	Mon - Thurs	16
Red Hill	8pm to midnight	Mon - Thurs	16
Terryberry	8pm to midnight	Mon - Thurs	16
Waterdown	8pm to midnight	Mon - Thurs	16

Plan to offer at Central, Turner Park and Valley Park for an additional 44 hours per week





ADAPTING SERVICE TO MEET COMMUNITY NEEDS




Join us in-person at your local Branch.

In May, HPL reintroduced inperson programs. Popular events such as Storytimes, Noon Hour concerts and community partner events allowed HPL to connect again to Hamiltonians of all ages.













2022 HIGHLIGHTS











WRITERS IN RESIDENCE







HPL PRIORITIES FOR 2023

City of Hamilton Land Acknowledgment

The City of Hamilton is situated upon the traditional territories of the Erie, Neutral, Huron-Wendat, Haudenosaunee and Mississaugas. This land is covered by the Dish With One Spoon Wampum Belt Covenant, which was an agreement between the Haudenosaunee and Anishinaabek to share and care for the resources around the Great Lakes. We further acknowledge that this land is covered by the Between the Lakes Purchase, 1792, between the Crown and the Mississaugas of the Credit First Nation.

Today, the City of Hamilton is home to many Indigenous people from across Turtle Island (North America) and we recognize that we must do more to learn about the rich history of this land so that we can better understand our roles as residents, neighbours, partners and caretakers.

- Develop a new Strategic Plan
- Plan renovations to Mount Hope Branch
- Explore potential Discovery Centre opportunity
- Supporting the Recovery from the pandemic
- Continue work on Truth and Reconciliation with the Urban Indigenous Strategy
- Continue to remove barriers to Library Access
- Expand outreach services





UPDATED STRATEGIC PLAN



- Literacy
- Digital Access
- Inclusion and Social Cohesion
- Integrating Newcomers
- Local History
- Barrier-free Access to Arts and Culture
- Alignment with City Strategy
- Environmental Sustainability



THE POWER OF PARTNERSHIPS

- HPL has a long history of creating effective partnerships.
- Our vision is to work with organizations to create meaningful and sustainable change.
- Example: A HPL card provides free admission to Hamilton Civic Museums. Members can also borrow a pass for free entry to the Art Gallery of Hamilton, Ontario Parks and Grand River Conservation Authority sites.







HPL ALIGNMENT WITH THE CITY'S EDAP

EDAP PRIORITY	HPL ACTION
FACILITATING A SKILLED AND ADAPTABLE WORKFORCE	✓ Expand Study Hall Access✓ Learning Partnerships✓ Online Learning Resources
ENHANCING DIGITAL INFRASTRUCTURE AND SERVICES	 ✓ New Service Hours Model ✓ Add IT Service Staff To Larger Branches ✓ Invest in Strong IT Infrastructure
MOVING GOODS AND PEOPLE	✓ Free Presto Cards for Children Age 6 to 12 with a Library Card
REVITALIZING PRIORITY AREAS & PLACEMAKING	 ✓ Facility Renewal ✓ Open Central At 8am, Indigenous Market Grant for Central



2021-2025 ACTION PLAN

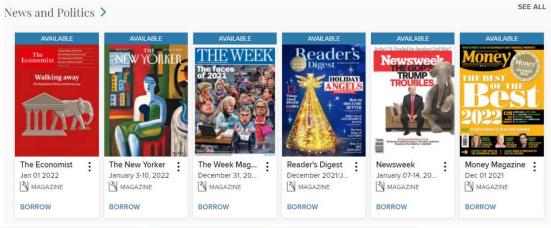
- FACILITATING A SKILLED AND ADAPTABLE WORKFORCE
- ENHANCING DIGITAL INFRASTRUCTURE AND SERVICES
- GROWING BUSINESS AND INVESTMENTS
- MOVING GOODS AND PEOPLE
- REVITALIZING PRIORITY AREAS AND PLACEMAKING
- BUILDING TRANSFORMATIONAL PROJECTS



ACCESS TO QUALITY COLLECTIONS

Hamiltonians Love Books

- Growth in digital reading over the past two years. Physical book borrowing on the rise.
- Grab and Go bags popular.



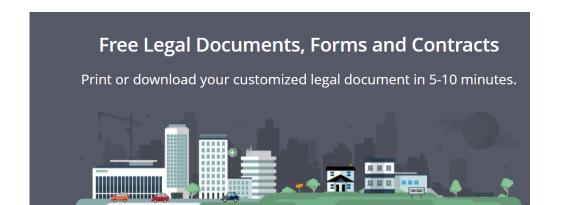






Book, Music and Movie Recommendations by HPL Staff

- Reading Programs
- Internet Archives
- Open Library
- Local Authors
- Local History and Archives





THANK YOU LIBRARY STAFF AND COUNCIL

Gagan Batra

Elly Bowen

Rob Coruzzi

C. A. Klassen

Councillor Matt Francis

Councillor Nrinder Nann

John Kirkpatrick

Stu Laurie

Lynne Serviss

Lori-Anne Spence-Smith

Nick van Velzen



QUESTIONS

THE FOLLOWING
SLIDES PROVIDE
ADDITIONAL
INFORMATION
THAT ADD
INFORMATION AND
CONTEXT.







2022 STAFFING AND ACTIVITY SUMMARY

	2019	2020	2021	2022	% Change from 2021
Staffing in FTE	298	299	291	297	2%
Weekly Open Hours	1,071	1,071	1,148	1,314	14%
In-Person Visits	3.6 million	1.1 million	800,000	1.7 million	117%
Circulation of Materials	7.2 million	4.9 million	2.6 million	5.1 million	99%
Computer Sessions	770,000	242,000	116,000	311,000	169%
Wi-Fi Sessions	1.3 million	477,000	264,000	757,000	208%



MAKING AN IMPACT THROUGH SUPPORTING HAMILTONIANS 2022

5.1 million circulation

2 million hours Wi-Fi use 1.7 million In-person visits

75,700 pages printed

311,000 computer sessions

14,600 print jobs

52,000AskHPL questions

4,550
Presto Passes Issued

34,000 new members



PROJECTS UNDER DEVELOPMENT





Mount Hope Branch

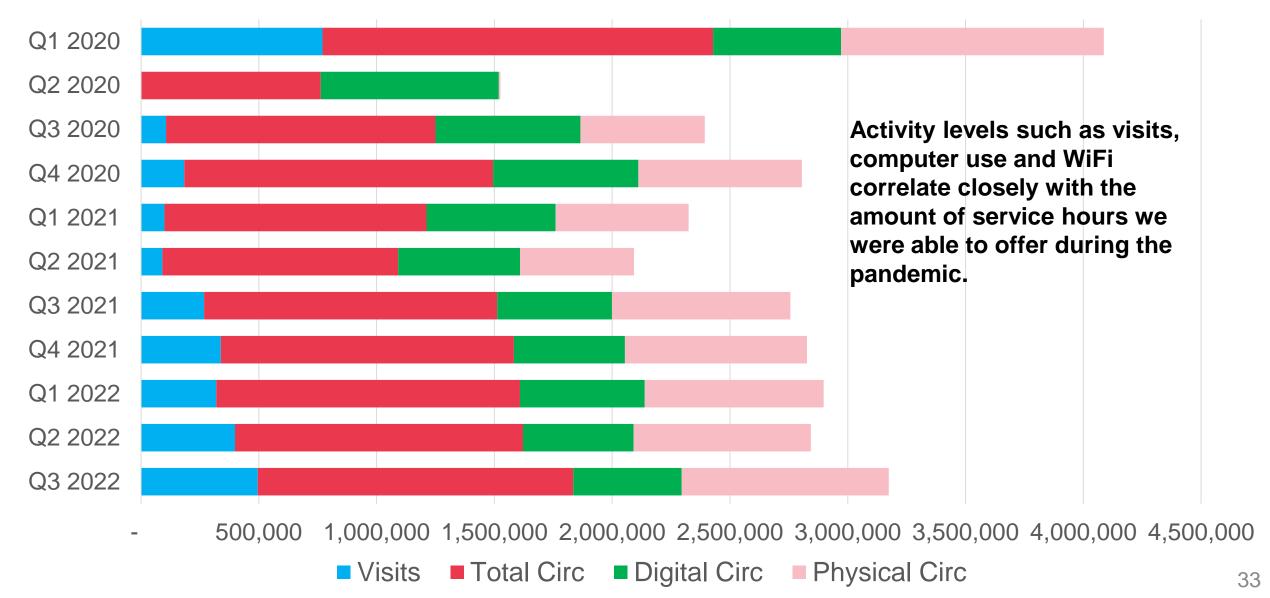
Feasibility Study Underway Detailed Design planned for 2023

Former Discovery Centre

Options being explored for consideration in 2023.

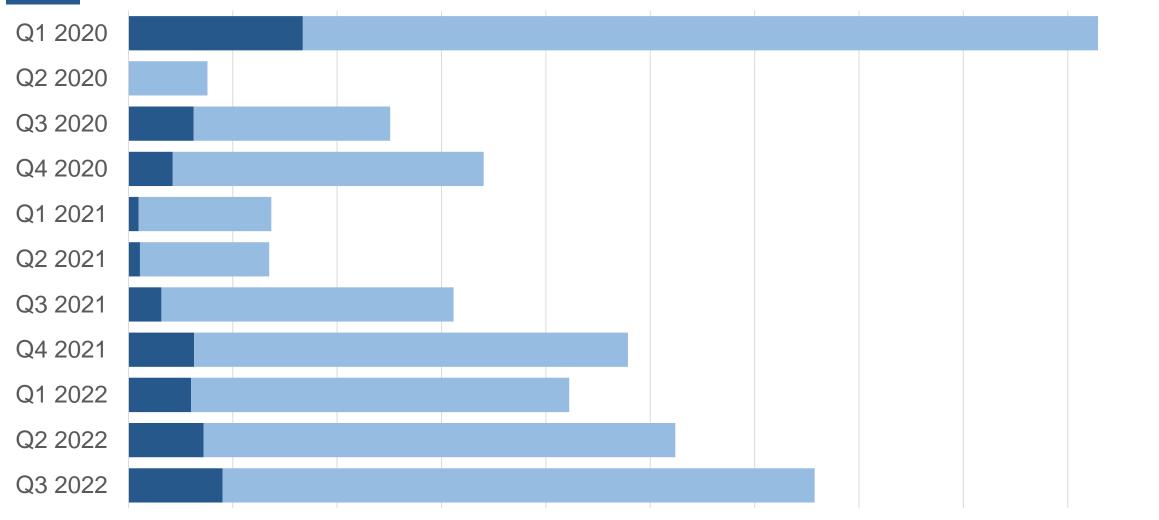


VISITS AND CIRCULATION SINCE 2020





COMPUTER AND WIFI USAGE SINCE 2020



- 100,000 200,000 300,000 400,000 500,000 600,000 700,000 800,000 900,000 1,000,000

■ Computer Sessions
■ WiFi use in Hrs

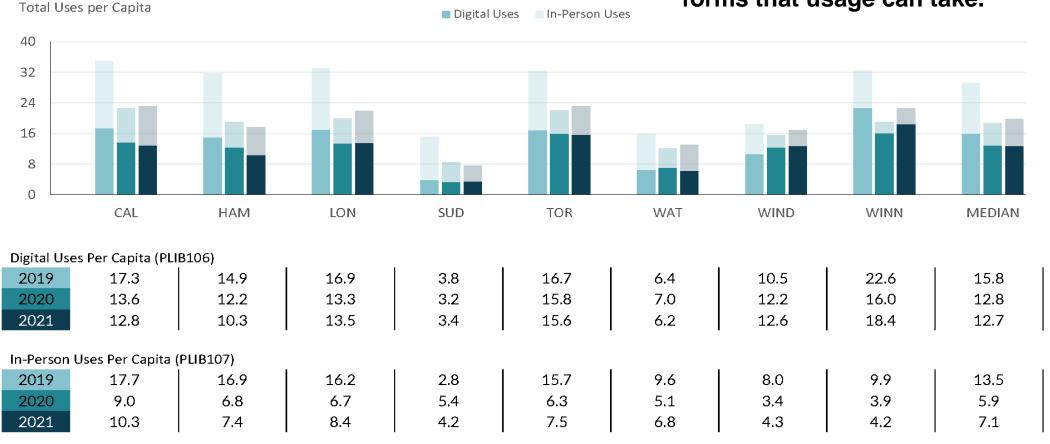


PLIB105 - Annual Library Uses (Digital and In-Person) per Capita

This graph shows the sum of digital uses (computer workstation uses, wireless connections, digital database uses, digital circulation, digital reference transactions, digital visits, etc.) and in-person uses (circulation, program attendance, in-library material use, standard reference transactions, library visits, etc.).

This shows the number of times peop

This shows the number of times people use the library in all the many different forms that usage can take.

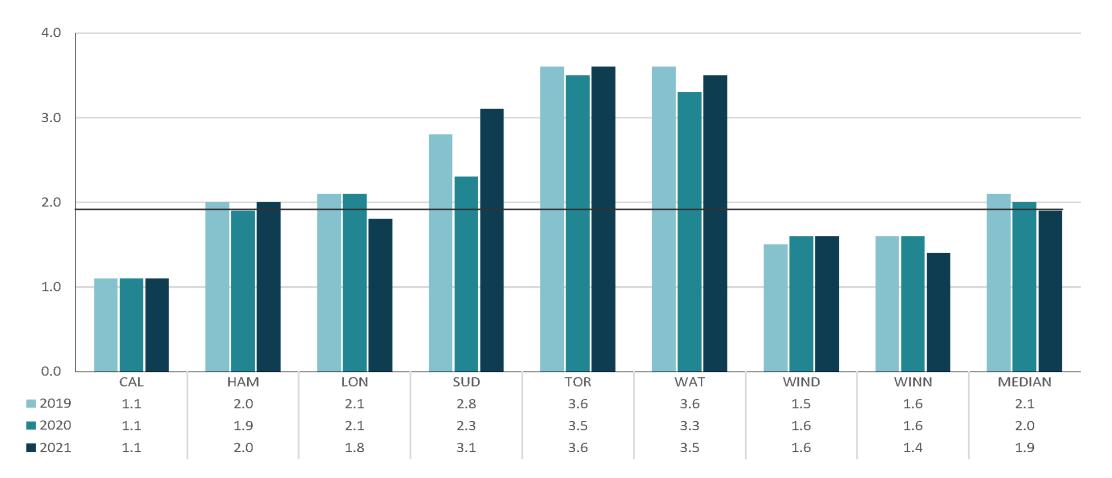




This shows the number of items (Books, DVDs...) we have across the system. HPL has consistently had about 2 items per capita which is around the median of our comparator systems.

PLIB205 - Number of Library Holdings Per Capita

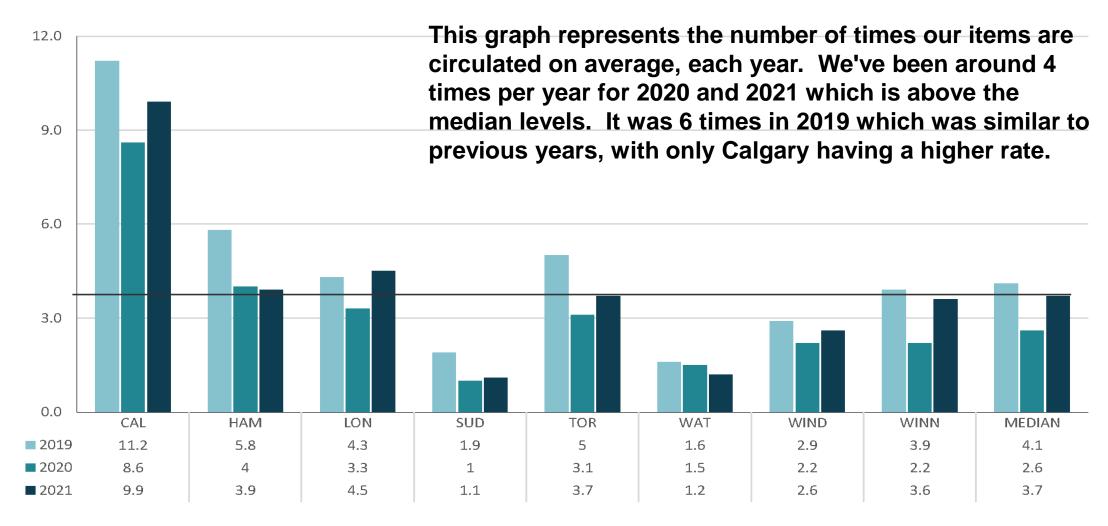
Library holdings include physical formats (reference collections, circulating/borrowing collections and periodicals); and digital media (CDs/DVDs, MP3 materials, audio books and eBooks).





PLIB405 - Average Number of Times in Year Circulating Items are Borrowed (Turnover)

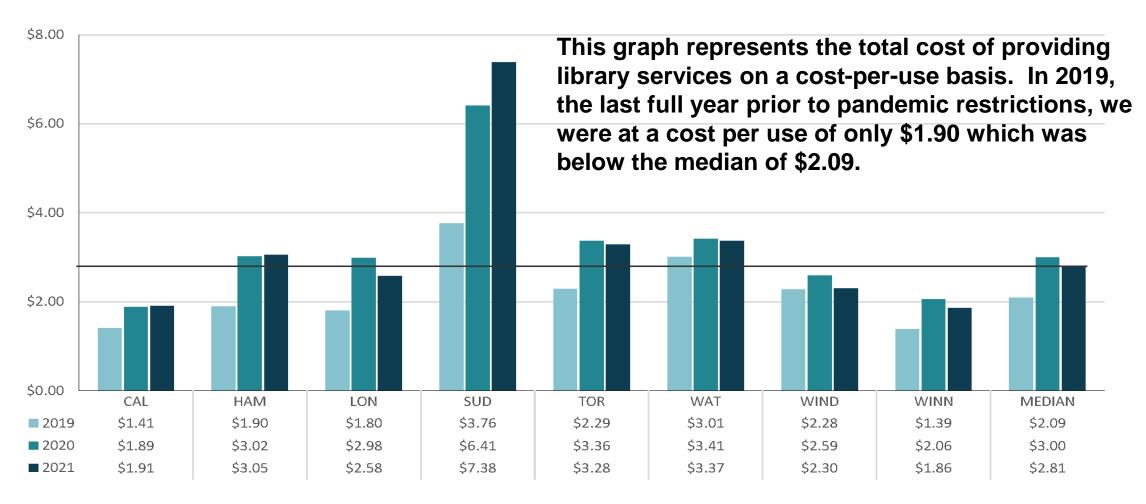
Circulating items include physical and digital media.





PLIB305T - Total Cost for Libraries per Use

This measure reflects all costs to provide a wide range of library services including access, collections, technology, programs and staff expertise.





KEY REFERENCES

- Meeting Community & Member Needs 2022: Thoughts on the Next Decade https://www.hpl.ca/sites/default/files/MeetingCommunityMemberNeeds2022.pdf
- Major Accomplishments of the 2018-2021 Strategic Plan
 https://www.hpl.ca/sites/default/files/Update_Report_on_Strategic_Plan_2018-2021.pdf
- Municipal Benchmarking Network Canada Libraries
 http://mbncanada.ca/practice/libraries/
- Background Board Readings for Strategic Plan Development (2022)
 https://www.hpl.ca/sites/default/files/Background_Briefing_Readings_2022-_Selected_Readings_Version.pdf
- Final Report on 2022 Goals (1st Draft)
 https://granicus-azmop-peak.s3.ca-central-1.amazonaws.com/uploads/attachment/pdf/7177/2022-12-FinalReportonGoal.pdf
- About the HPL Library Board
 https://www.hpl.ca/articles/hamilton-public-library-board
- HPL Management Team Members and Contacts https://www.hpl.ca/articles/management