

## FCS22081 2023 Tax Supported Capital Budget

November 25, 2022

Item 6.2

2023 Tax Supported Capital Budget Agenda

1. Preliminary 2023 Tax Supported Capital Summary

2. 2023-2026 Tax Capital Forecast



### 2023 Tax Supported Operating Budget 2023-2026 Capital Financing Plan: Key Objectives

- Transition towards the investment required to meet the expected outcomes of the Transportation Asset Management Plan
- Adjusting capital block funding allocations to maintain reinvestment rates
- Alignment to Council Approved financial policies (i.e. debt limits)
- Investment in the Climate Change Reserve
- Funding allocations for council priorities

Hamilton

## 2023 Tax Supported Operating Budget 2023-2026 Capital Financing Plan: Key Elements

- Annual increases to the Capital Levy (0.50% in 2023 and 1.12% in subsequent years) for Asset Management Plan
- Increases to the Capital Levy (0.17% in 2023) for new debt to support asset reinvestment
- Levy for allocation to Climate Change Reserve (0.25% in 2023)
- Discretionary block allocations were increased 33% in 2023 relative to 2022 (\$15.5M)
- \$54M DC liability addressed over 2023 to 2030 (\$6.5M per year)

### 2023 Tax Supported Operating Budget 2023 Council Funding Opportunities

- Ward Minor Rehabilitation capital projects (Wards 1-15)
- Cell Tower and Non-Property Tax Revenue Accounts (Wards 2, 3, 10, 12, 13, 15)
- Area Rating Special Capital Re-Investment Levy (Wards 1-8, 14)
  - Reserves
  - Discretionary Fund
- \$3.5M allocation for Council Identified Priority projects

Hamilton

CITY OF HAMILTON

5

2023 Tax Supported Operating Budget Additional Upcoming Impacts

- Bill 23, Proposed More Homes Built Faster Act, 2022
- Upgrade of 9-1-1 System to Next Generation
- Non-core Asset Management Plans
- Service level targets for all assets

Hamilton

# 2023 Tax Supported Operating Budget Ontario Regulation 588/17 Mandates

Item	Deadline	For Consideration
Strategic Asset Management Policy	July 1, 2019	2020 Budget
Asset Management Plans for core assets (Transportation and Waterworks)	July 1, 2022	2023 Budget
Asset Management Plans for all municipal assets that identifies current levels of service	July 1, 2024	2025 Budget
Improved Asset Management Plans for all assets that identifies proposed levels of service	July 1, 2025	2026 Budget

Hamilton



## Preliminary 2023 Tax Supported Capital Budget Summary

November 25, 2022

2023 Tax Supported Operating Budget 2023 Gross Capital

- The 2023 Tax Supported Capital Budget is \$285.7M compared to \$386.0M in 2022
- However, net capital investment in 2023 is \$157.4M compared to \$149.6M in 2022
- Decrease of \$18.2M in 2023 compared to the forecasted amount for 2023 in the approved 2022 Capital Financing Plan
  - Mount Hope Library Expansion deferred to 2024 \$5.5M
  - Deferrals in growth-related projects \$46.6M
  - Additional funding for DC Exemption \$9.5M
  - Contribution to Council Priorities/Climate Change \$6.8M
  - Block increases for all services \$15.5M

Hamilton

CITY OF HAMILTON

9

## 2023 Tax Supported Operating Budget Capital Levy Increase

(\$000's)				
	2022	2023	CHANG	E
	Restated	PROPOSED	\$	%
Debt Charges	40,506	37,245	(3,261)	(8.0)
Transfer from Operating	93,257	105,714	12,457	13.4
Total Tax Supported Capital Levy	133,763	142,959	9,196	6.9

Hamilton

### 2023 Tax Supported Operating Budget Tax Impact

2023 Capital Financing Tax Impact						
		\$	%			
	Discretionary Capital Blocks	\$22.44	0.50%			
Municipal	Climate Adaptation Strategy	\$11.22	0.25%			
Taxes	ICIP - Transit	\$0.22	0.01%			
	West Harbour	\$3.50	0.08%			
	Paramedic	\$3.90	0.09%			
	MUNICIPAL TAXES	\$41.29	0.92%			

 The proposed 2023 Capital Financing Plan would result in a 0.92% residential tax impact and approximately \$41.29 for the average household assessed at \$382,000

2023 Tax Supported Operating Budget 2023 Tax Capital Gross Investment

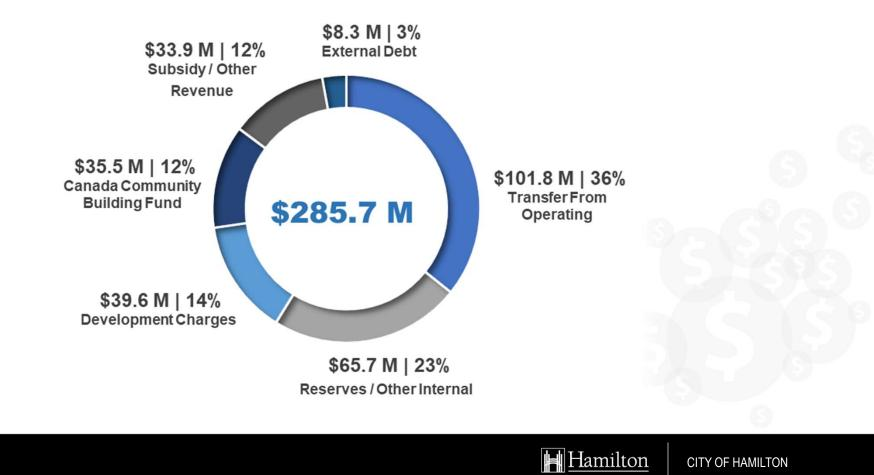


\$70.9 M Growth Related 25%

\$214.8 M State of 75% Good Repair

Hamilton

### 2023 Tax Supported Operating Budget 2023 Gross Capital Funding



## 2023 Tax Supported Operating Budget 2023 Gross Capital Investment

### \$285.7 M Gross

*	Roads/Bridges/Sidewalk/Street Lighting/Traffic	\$ 110.8	М	38.8%
	Transit Initiatives	\$ 32.6	М	11.4%
	Energy, Fleet and Facilities	\$ 31.0	М	10.8%
S .	Planning, Economic Development, Tourism and Culture	\$ 18.9	М	6.6%
9	Environmental Services	\$ 18.7	М	6.6%
<u>o</u> ř,	Fire and Paramedic Services	\$ 14.9	М	5.2%
	West Harbour Strategic Initiatives	\$ 8.2	М	2.9%
(( <b>()</b> ))	Outside Boards & Agencies	\$ 6.8	М	2.4%
	Information Technology	\$ 4.6	М	1.6%
	Affordable Housing Initiatives	\$ 4.3	М	1.5%
	Waste Management	\$ 3.2	М	1.1%
	Other	\$ 31.8	М	11.1%
		\$ 285.7	М	100.0%

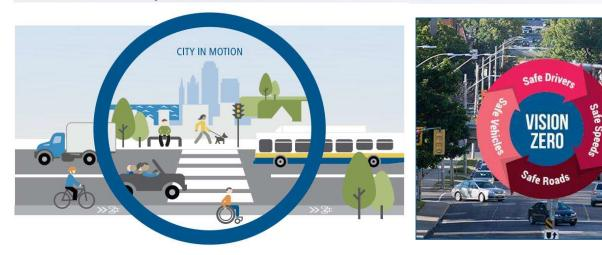
Hamilton

2023 Tax Supported Operating Budget 2023 Roads / Bridges / Traffic

### \$110.8 M Gross Total Dollar Investment

### **\$69.7 M** State of Good Repair

### **\$41.1 M** Gross Growth Projects





Hamilton

### 2023 Tax Supported Operating Budget 2023 Transit Initiatives

### \$32.6 M Gross Total Dollar Investment



## 2023 Tax Supported Operating Budget 2023-2032 Transit Initiatives

### \$268 M Gross Total Dollar Investment

(\$000's)	GROSS		NE	ET .	
Bus Replacement Program	\$	191,399	\$	-	
Bus Expansion	\$	41,143	\$	-	
A Line Priority Bus Corridor (ICIP)	\$	4,500	\$	1,200	
Bus Shelters	\$	2,750	\$	1,250	
MTC Parking Expansion	\$	1,225	\$	805	
Terminal and End of Line Rehabilitation	\$	750	\$	750	
CNG Dispenser Upgrade	\$	500	\$	-	
Operator Washrooms	\$	300	\$	300	
Other	\$	25,592	\$	25,272	
Total	\$	268,159	\$	29,577	

Hamilton

## 2023 Tax Supported Operating Budget 2023 West Harbour

### \$8.2 M Gross Total Dollar Investment



Hamilton

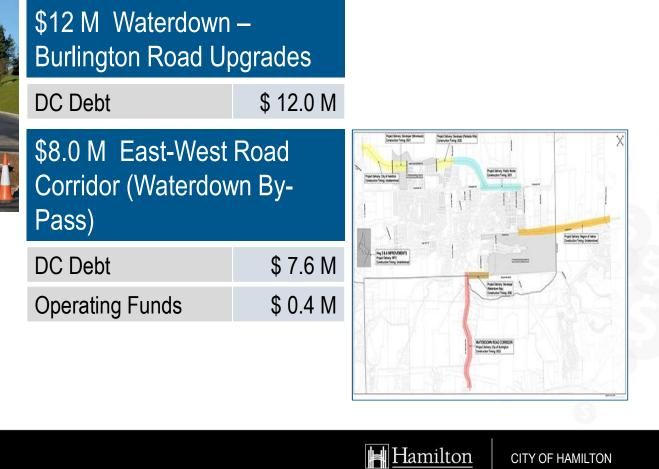
## 2023 Tax Supported Operating Budget 2023 Growth Projects

\$39.6 M Development Charges				
夼	Roads/Bridges/Sidewalk/Street Lighting/Traffic	\$	31.7	М
	Energy, Fleet and Facilities	\$	0.6	Μ
	Environmental Services	\$	2.5	Μ
See 1	Planning, Economic Development, Tourism and Culture	\$	3.7	Μ
Û	Transit Initiatives	\$	1.0	Μ
	Waste Management	\$	0.1	Μ
		\$	39.6	М

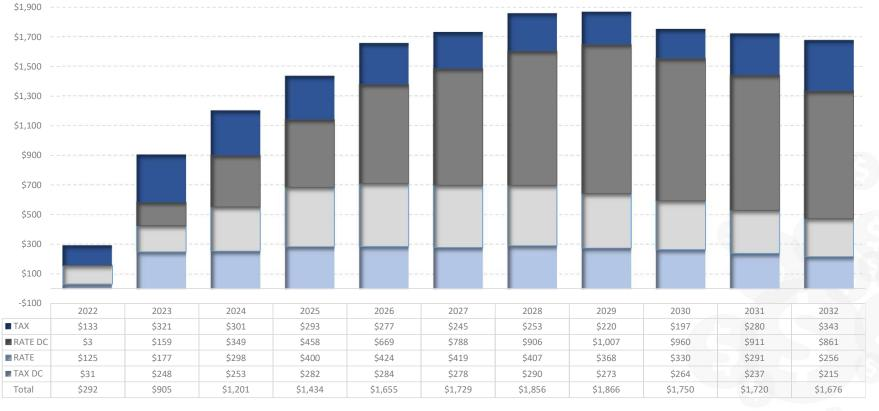
Hamilton

### 2023 Tax Supported Operating Budget 2023 Financing of Growth



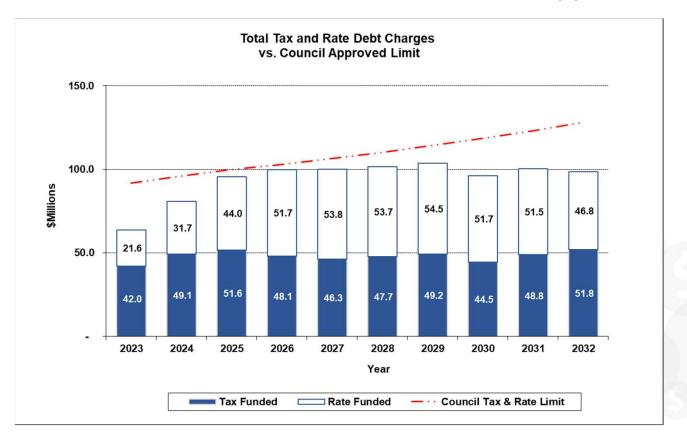


### 2023 Tax Supported Operating Budget Total Forecasted Debt (\$Millions)



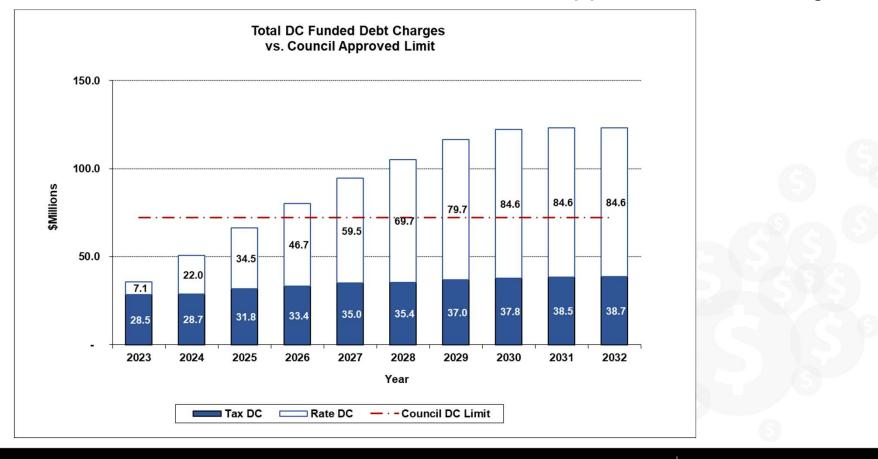
Hamilton

### 2023 Tax Supported Operating Budget Forecasted Tax and Rate Supported Debt Charges



Hamilton

### 2023 Tax Supported Operating Budget Forecasted DC Supported Debt Charges



Hamilton

CITY OF HAMILTON

23

### 2023 Tax Supported Operating Budget Capital Reserves – 2023 Funded Projects



\$14.6 M

Fleet Vehicles & Equipment



\$13.3 M

Emergency Vehicles & Fire Apparatus



\$4.9 M

HSR Bus Replacement Program

Hamilton

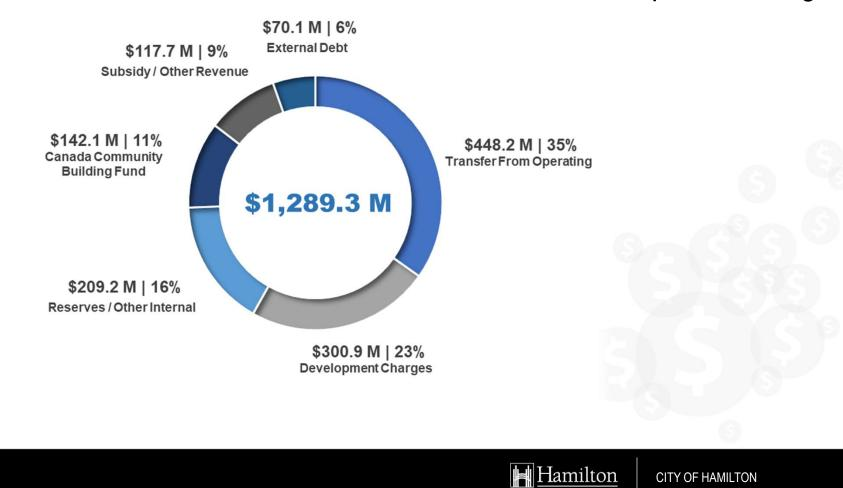


## 2023-2026 Capital Forecast Forecasted Levy Increases

	2023	2024	2025	2026
Capital Levy Increase dedicated to Asset Management	0.50%	1.12%	1.12%	1.12%
Additional Capital Levy Impact:				
Capital Levy Increase for Climate Change Action Strategy	0.25%	0.00%	0.00%	0.00%
Capital Levy Increase for ICIP - Transit Stream (City Share - debt)	0.01%	0.01%	0.00%	0.00%
Capital Levy Increase for West Harbour Strategic Initiatives (debt)	0.08%	0.03%	0.25%	0.04%
Capital Levy Increase for Paramedic Services and Central Stores Facility (debt)	0.09%	0.00%	0.00%	0.00%
Capital Levy Increase for Library Expansion (debt)	0.00%	0.03%	0.00%	0.06%
Total Levy Impact	0.92%	1.19%	1.37%	1.22%

Hamilton

### 2023-2026 Capital Forecast 2023-2026 Gross Capital Funding



### 2023-2026 Capital Forecast 2023-2026 Gross Capital

37%

63%

**\$471.0 M** Growth Related

**\$818.3 M** State of Good Repair

Hamilton

CITY OF HAMILTON



28

### 2023-2026 Capital Forecast 2024-2026 Major Investments

#### Transit

- HSR Bus Expansion Program 10 Year Plan \$11M (2024-2025)
- HSR Expansion Buses Modal Split **\$16M** (2024-2025)
- HSR Bus Replacement Program **\$45M** (2024-2026)

#### **Growth Management**

- Garner Road Fiddlers Green to e/o Glancaster (AEGD) \$20M (2024, 2026)
- Barton Fruitland to Fifty (Fruitland Winona) \$15M (2024, 2026)
- Arterial Road 1N Oversizing (AEGD) Glancaster Road to Dickenson Road \$13M (2024)
- Glancaster Garner to Dickenson (AEGD) **\$12M** (2025-2026)

### 2023-2026 Capital Forecast 2024-2026 Major Investments

#### Recreation

- Waterdown Pool and Recreation Centre Feasibility \$24M (2024-2025)
- Riverdale Community Hub \$19M (2025-2026)
- Winona Recreation Centre Feasibility **\$27M** (2024-2025)

#### Library

- Mount Hope Library Expansion \$6M (2024)
- Lower City Net/Expanded Library **\$9M** (2026)

#### Parks

- Chedoke Falls Viewing Implementation \$8M (2024-2026)
- Confederation Park Redevelopment **\$5M** (2024-2026)
- Heritage Green Community Sports Park Implementation \$5M (2024, 2026)

Hamilton

CITY OF HAMILTON

30

# 2023 Tax Supported Operating Budget Next Steps

ITEM	DATE
GIC – 2023 Tax Capital Budget	December 5 <sup>th</sup> (if required)
Council – Tax Capital Budget approval	December 7 <sup>th</sup>

Hamilton

