

HRP Inc. AGM Meeting Monday October 23, 2023

2023 Annual General Meeting

Indra Maharjan

Senior Vice President, HRP Inc. Indra.Maharjan@Hamilton.ca 905-546-2424 Ext. 4617

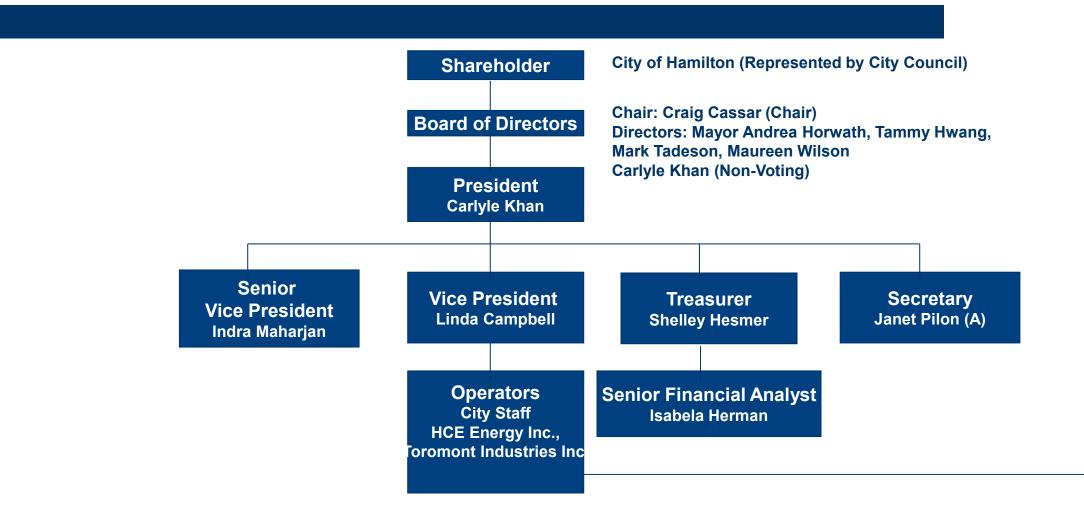


Agenda

- Welcome
- Introductions & Background
- Financial Update 2023
- Operational Update
- Questions



Hamilton Renewable Power Inc. Organizational Chart





Background

- The City of Hamilton created Hamilton Renewable Power Inc. in 2005
- Originated with the City's desire to construct, operate and maintain a cogeneration facility; a source of renewable energy

Woodward Wastewater Treatment Plant

- > 1.6 MW generator
- Methane gas from the WWTP digesters
- > Heat harvested from the engine
- ➤ Electricity generation of enough electricity to power approx. 1,300 homes
- Facilities heating
- Cogen operated by HCE Energy and maintained by Toromont Industries Ltd. Energy until December 31, 2025

Glanbrook Landfill

- 2 combustion engines generating 3.2 MW of Energy
- Runs on landfill methane gas
- Horizontal and vertical collectors
- Perimeter header that conveys methane to engines
- ➤ Electricity generation of enough electricity to power 2,100 homes
- Cogen operated by Toromont Industries Ltd. Energy until December 31, 2023



HRP Inc. Benefits to the City



As of 2022, \$3,947,019 million in cumulative shareholder value (Dividends)



The annual net financial benefit is over \$1,000,000 since 2009 except for the last two years

Enough generating capacity to power 3,400 homes



Annual cO₂ emission reductions of approximately 60,000 tonnes (or 12,000 cars)





Financial Update 2023

- 1. 2023 Budget
- 2. 2023 Actuals / Full Year Forecast
- 3. Financial Trends



2023 Budget

2023 OPERATING BUDGET

Year Ended December 31

	2023	2022	Change		
Revenues	\$ 2,132,430	\$ 2,450,100	\$	(317,670)	
Cost of Goods Sold	\$ 561,120	\$ 712,410	\$	(151,290)	
Gross Profit	\$ 1,571,310	\$ 1,737,690	\$	(166,380)	
Expenses	\$ 2,069,190	\$ 2,045,490	\$	23,700	
PIL Tax	\$ (131,940)	\$ (81,560)	\$	(50,380)	
Net Income (Loss)	\$ (365,940)	\$ (226,240)	\$	(139,700)	



2023 Full Year Forecast

2023 INCOME STATEMENT

Year Ended December 31

	FY			FY Projection					
	Budget			Actuals	Variance				
Revenues	\$	2,132,430	\$	1,780,228	\$	(352,202)			
Cost of Goods Sold	\$	561,120	\$	456,935	\$	104,185			
Gross Profit	\$	1,571,310	\$	1,323,293	\$	(248,017)			
Expenses	\$	2,069,190	\$	1,952,517	\$	116,673			
Income Before Tax	\$	(497,880)	\$	(629,224)	\$	(131,344)			
PIL Tax	\$	(131,940)	\$	(186,073)	\$	54,133			
Net Income (Loss)	\$	(365,940)	\$	(443,151)	\$	(77,211)			



Financial Trends

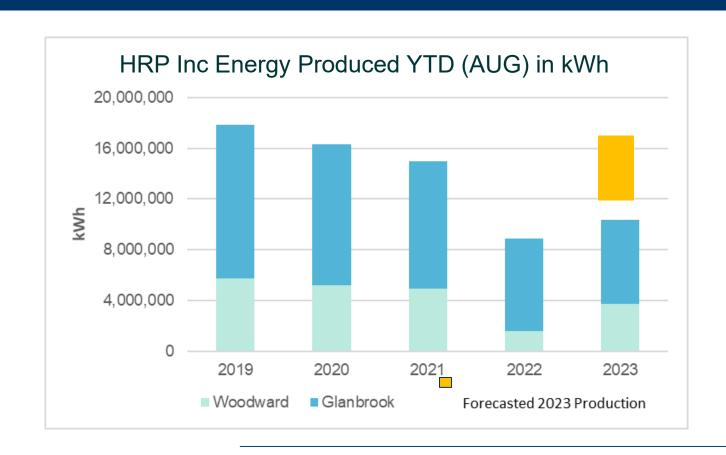
NET EARNINGS / DIVIDEND / CITY NET BENEFIT

Year	P	Net Income	Dividend	City	y Net Benefit	t
2006	\$	(218,363)	\$ _	\$	11,257	
2007	\$	184,301	\$ _	\$	591,719	
2008	\$	(28,544)	\$ _	\$	447,373	
2009	\$	834,850	\$ _	\$	2,000,345	
2010	\$	816,973	\$ 1,257,963	\$	2,213,378	
2011	\$	635,185	\$ 736,920	\$	2,033,743	
2012	\$	399,710	\$ 626,642	\$	1,708,212	
2013	\$	306,585	\$ 306,122	\$	1,686,137	
2014	\$	279,202	\$ 295,816	\$	1,633,667	
2015	\$	75,935	\$ 249,150	\$	1,517,245	
2016	\$	76,892	\$ 60,748	\$	1,301,246	
2017	\$	128,821	\$ 61,514	\$	1,210,308	
2018	\$	133,711	\$ 103,057	\$	1,131,862	
2019	\$	177,646	\$ 106,970	\$	1,169,466	
2020	\$	(66,331)	\$ 142,117	\$	1,210,916	
2021	\$	(264,527)	\$ _	\$	963,239	
2022	\$	(474,989)	\$ _	\$	734,038	
2023 *	\$	(443,151)	\$ _	\$	729,334	· Fo
Total	\$	2,553,906	\$ 3,947,019	\$	22,293,485	

Forecast

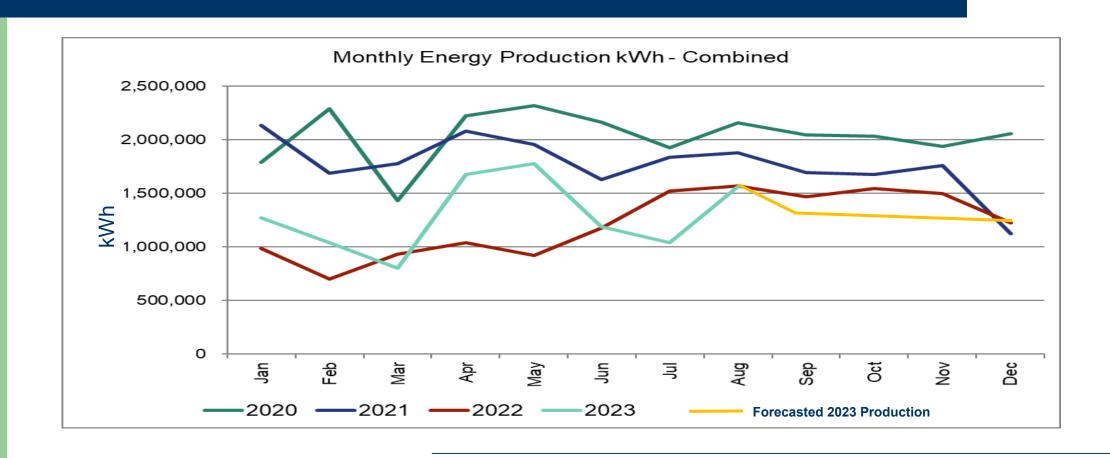


Operational Update





Operational Update





Operational Challenges & Next Steps

Woodward Wastewater Treatment Plant

- Cogeneration Unit: Aging asset, increased downtime in 2023 due to mechanical and electrical repairs
- Operation & Maintenance contract expires
 December 31, 2025
- Pursue design/ engineering work to convert biogas into renewable natural gas (RNG) in 2024
- Working with Hamilton Water to explore avenues of enhanced biogas production





Operational Challenges & Next Steps

Glanbrook Landfill

- Cogeneration units: Aging asset, frequent repair, low biogas yield, gas wells condition
- Operation & Maintenance contract expires
 December 31, 2023
- Waste division engaged WSP Canada Inc. to conduct landfill biogas assessment
- Participated in University of Waterloo landfill study project to study biogas potential in the landfill



Questions?

