

HAMILTON FARMERS' MARKET OPEN YEAR ROUND

EST. 1837

HFM GIC BUDGET SUPPLEMENTAL MATERIAL

January 22, 2024

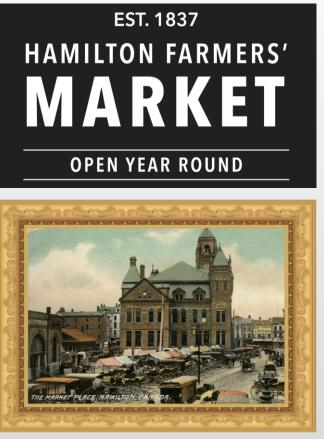






### **Contents:**

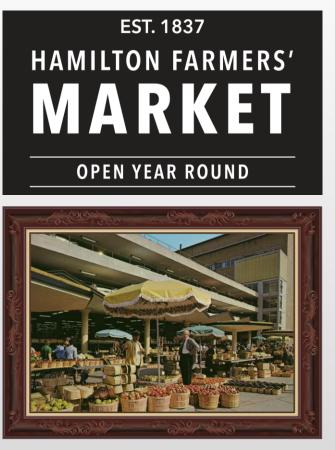
- Challenges continue for the HFM (Pg 3)
- HFM Foot Traffic tells the Story (Pg 4-5)
- HFM Vision Report & Actions (Pg 6-7)
- 2024 HFM Budget: Budget Highlights (Pg 8-9)
- Reasons for Optimism in 2024 (Pg 10)





# **Challenges Continue for the HFM**

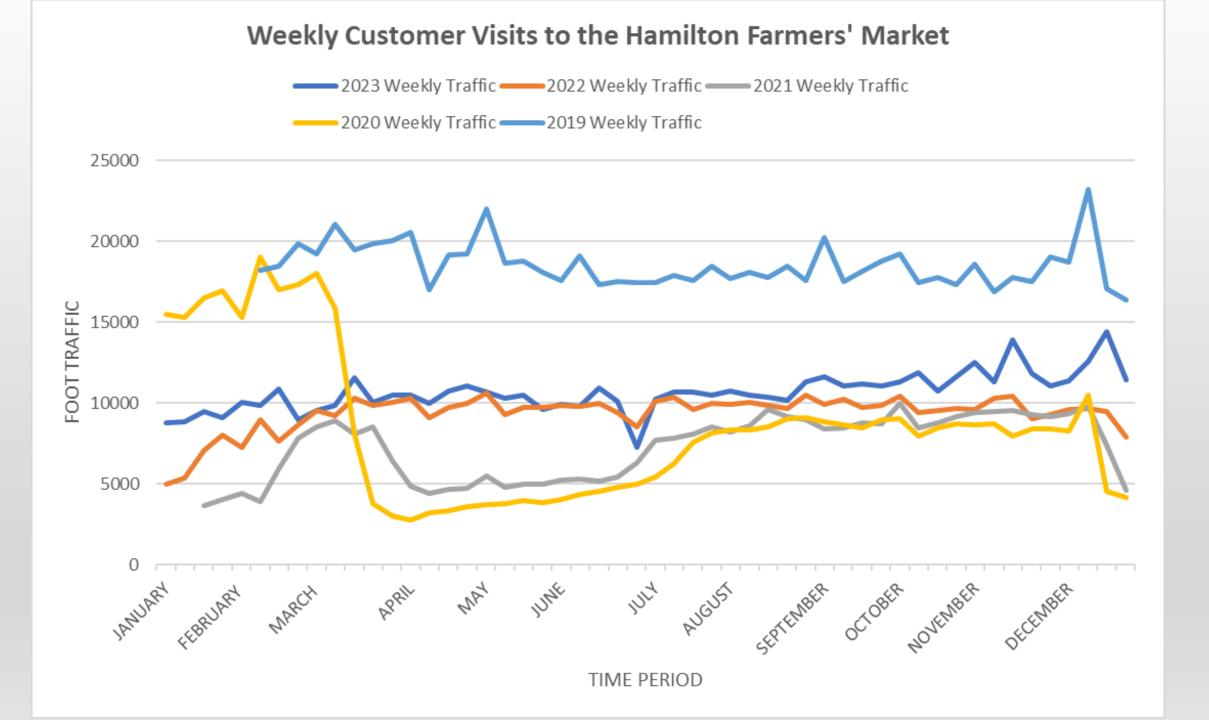
- The aftermath of COVID continues to impose hardships on the Market and its businesses:
- Downtown safety is a growing concern
- Hybrid work schedules have quieted the downtown core and reduced opportunities to rebuild foot traffic
- Foot traffic to the Market through Jackson Square has diminished greatly and is slow to rebound





## **HFM Foot Traffic Tells the Story**

- Weekly Pre-COVID Foot Traffic was 17K 20K
- March 2020, Weekly Foot Traffic dropped 83% to less than 4K with the onset of COVID
- Each year since has presented continuous improvement to weekly foot traffic counts
- 2023 showed a 13.6% annual improvement over 2022 HFM foot traffic counts
- 2023 annual foot traffic count represents 63% of the Market's pre-COVID annual count (554,648 vs 871,599)
- Moving in the right direction, more work to do





## VISION AND GUIDING PRINCIPLES FOR THE FUTURE OF THE HFM



### **KEY IMMEDIATE ACTIONS:**

- · Undertake design and layout review
- Invest in additional Staffing resources
- Complete governance review
- Create community engagement opportunities

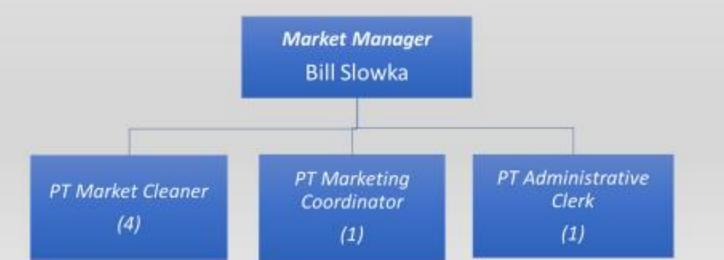




### VISION AND GUIDING PRINCIPLES FOR THE FUTURE OF THE HFM

### **RECOMMENDATION: Investment in Market Staff**

 Provide funding for additional Market Staff in support of Event planning and execution, the Marketing and Supervisory functions









### **2024 Market Budget Highlights**

- The primary source of HFM revenue comes from vendor fees (98% excluding Corporate Sponsorship)
- Total revenues are expected to increase 3.5% due to the momentum experienced in 2023 Q4
- Rogers Communications signed on as a corporate sponsor of the Market for 2022-24 (\$25K) Annual
- Increase to staffing with the addition of the Market Programming Coordinator position (\$49,800 in 2024)
- Budget increase in Marketing & Events programming to \$75K

#### CITY OF HAMILTON 2024 CURRENT BUDGET TAX SUPPORTED GROSS AND NET OPERATING BUDGET

by Cost Category

Hamilton Farmers' Market

#### **OTHER BOARDS & AGENCIES**

	2023	2023	2024	2024 Current Budget vs. 2023 Restated	
	Restated Budget	Projected Actual	Current Budget	Change \$	Change %
EMPLOYEE RELATED COST	362,090	306,970	388,980	26,890	7.4%
MATERIAL & SUPPLY	22,300	26,390	29,550	7,250	32.5%
BUILDING & GROUND	194,630	207,650	207,570	12,940	6.6%
CONSULTING	0	16,440	0	0	0.0%
CONTRACTUAL	88,370	118,170	102,480	14,110	16.0%
RESERVES/RECOVERIES	105,940	107,580	102,920	(3,020)	(2.9)%
COST ALLOCATIONS	21,060	26,200	21,060	0	0.0%
FINANCIAL	10,450	22,450	60,520	50,070	479.1%
CAPITAL EXPENDITURES	5,000	2,500	5,000	0	0.0%
RECOVERIES FROM CAPITAL	0	(9,530)	0	0	0.0%
TOTAL EXPENSES	809,840	824,820	918,080	108,240	13.4%
FEES & GENERAL	(565,330)	(518,080)	(586,180)	(20,850)	(3.7)%
RESERVES	0	(6,910)	0	0	0.0%
TOTAL REVENUES	(565,330)	(524,990)	(586,180)	(20,850)	(3.7)%
NET LEVY	244,510	299,830	331,900	87,390	35.7%





## **Reasons for Optimism in 2024**

- HFM Vision report has provided guidance and recommendations for clear direction to improvement
- Renewed interest in available stall opportunities in Q4 2023 providing momentum as we enter 2024
- On December 1<sup>st</sup>, 2023, all stalls on contract for the first time since the onset of the COVID pandemic
- 13.6% increase in 2023 Market foot traffic over 2022
- Working to solidify our corporate sponsor relationship and provide new sponsorship opportunities for others
- Activating York Blvd space at the front of the Market
- Governance review to be concluded in 2024
- New Market Programming Coordinator planned to drive community events and York Blvd space activations