

WELCOME TO THE CITY OF HAMILTON

# **PLANNING COMMITTEE**

October 1, 2024

# PED24114 -

City of Hamilton Green Building Standards (Urban Areas - City Wide)

Presented by: Mallory Smith & WSP

















### **Introductions**

### **Mallory Smith**

Planner I – Zoning By-law Reform

### Jacqueline Da Rocha

Consultant Project Manager, WSP

### **Robert Rappolt**

Consultant Planning & Engagement, WSP



### **Agenda**





- Project High-level Overview
- Engagement
- What We Heard
- Green Building Standards
- Next Steps: Implementation & Incentives



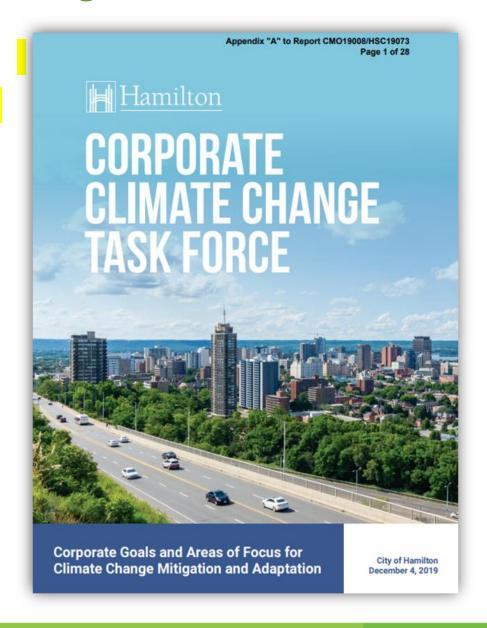




### **Background**







### **Goal 1:** Buildings

To increase the number of new and existing high performance state-of-the-art buildings that improve energy efficiency and adapt to a changing climate.

### Community

High Impact Actions	Areas of Focus for Further Work	Department Lead	Reporting Timeline
	Material reuse/recycling associated with demolitions.	Planning and Economic Development	Initiate: 2020 Report: Annually
	Information materials and best practice guidelines related to green building practices.	Planning and Economic Development	Initiate: 2020 Report: Annually
The City will work within its jurisdiction and authority to achieve a high level	Eligibility of climate change- related property improvements as part of existing financial incentive programs.	Planning and Economic Development	Initiate: 2020 Report: Annually
of environmental performance in future private sector construction.	Minimum environmental performance requirements for eligibility for existing financial incentive programs.	Planning and Economic Development	Initiate: 2020 Report: Annually
	Development fees and potential fee rebates for green development.	Planning and Economic Development	Initiate: 2020 Report: Annually
	Award/recognition programs for green development.	Planning and Economic Development	Initiate: 2020 Report: Annually



# Hamilton's Climate Action Strategy

Hamilton's Climate Action Strategy is the City's next evolution in the response to the Climate Change Emergency Declaration. Approved in August 2022, there are several actions the City, and broader community, continue to undertake to accelerate Hamilton's transition to a prosperous, equitable, resilient post-carbon City.

Central to environmental sustainability and climate resiliency is changing how the City works and advancing municipal climate policy to make a positive difference on the organization and the community. Hamilton's Climate Action Strategy advances the City's response to the Climate Change Emergency Declaration and consists of two major streams:

**Climate Mitigation:** reduction of greenhouse gases

Climate Adaptation: decreasing impacts and preparing for unavoidable impacts of a changing climate

### **Hamilton's Climate Action Strategy**







### **Community Energy & Emissions Plan**

The Community Energy and Emissions Plan (CEEP) addresses climate mitigation, that is, the reduction of greenhouse gases.



### **Climate Change Impact Adaptation Plan**

The Climate Change Impact Adaptation Plan (CCIAP) addresses climate adaptation, that is, decreasing impacts and preparing for unavoidable impacts of a changing climate.

### **Background**







#### **Community Energy & Emissions Plan**

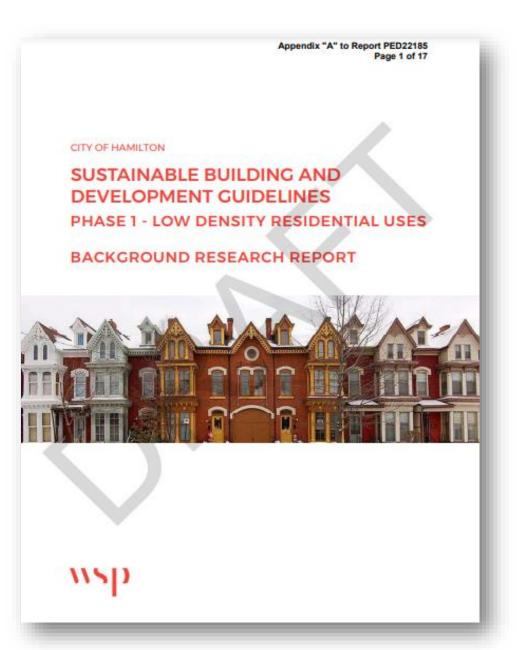
The Community Energy and Emissions Plan is a long-term plan to meet Hamilton's future energy needs while improving energy efficiency, reducing greenhouse gas (GHG) emissions and fostering local sustainable and community-supported energy solutions. The plan includes every aspect of city-wide energy use and GHG emissions, from homes to transportation to industry to waste.

In 2019, Council declared a Climate Change Emergency and directed staff to identify and investigate actions to achieve net-zero carbon emissions by 2050. ReCharge Hamilton is a Community Energy and Emissions Plan (CEEP) that lays out a major component of the City's strategy for responding to the climate emergency.

**TRANSFORMATION 2: Transforming Our Buildings** 



## **Background**







### **Project Scope and Timeline**













### **Engagement Overview**





#### Q3 2023

# Phase 1 Initial Planning



#### Q3 - Q4 2023

#### Phase 2

Baseline Review and Early Engagement

Two in-person focus groups, one with City staff, and a second with City staff, developers and builders, community organizations, and post-secondary institutions.

#### Q4 - Q1 2024

#### Phase 3

Draft Green Building Standard and Checklist Tool

- One virtual workshop with City staff focused on implementation of the GBS.
- One workshop with interested parties in the development industry.
- 4 One virtual public open house.
- A dedicated Engage Hamilton GBS engagement project page.
- Two online surveys conducted on the Engage Hamilton GBS project page.
- Additional one-on-one meetings with City staff working in various departments and with different subject matter expertise

#### Q2 2024

#### Phase 4

Final Green Building Standards and Checklist Tool



### **Engagement Highlights**





### By the numbers



**Dedicated project webpage** on Engage
Hamilton



**Two** in-person focus groups with City staff, developers, builders, community organizations and post-secondary institutions



**One** virtual workshop with City staff focused on implementation



One workshop with interested parties from the development and builder industry



**Two** online surveys conducted through the dedicated project webpage



Various meetings with City staff from various departments and disciplines



**58** participants in the virtual public open house



**120+** participants in the public survey



**1000+** webpage visits

### **WWH Informed the GBS**





POBLIC PARTICIPATION GOAL

# PROMISE TO THE PUBLIC



#### **INFORM**

To provide the public with balanced and objective information to assist them in understanding the problem, alternatives and/or solutions.

We will keep you informed.



#### **CONSULT**

To obtain public feedback on analysis, alternatives and/or decision.

We will keep you informed, listen to and acknowledge concerns and aspirations, and provide feedback on how public input influenced the decision.



#### **INVOLVE**

To work directly with the public throughout the process to ensure that public concerns and aspirations are consistently understood and considered.

We will work with you to ensure that your concerns and aspirations are directly reflected in the alternatives developed and provide feedback on how public input Influenced the decision.



#### **COLLABORATE**

To partner with the public in each aspect of the decision including the development of alternatives and the identification of the preferred solution.

We will look to you for advice and innovation in formulating solutions and incorporate your advice & recommendations into the decisions to the maximum extent possible.



#### **EMPOWER**

To place final decisionmaking in the hands of the public.

We will implement what you decide.

**INCREASING IMPACT ON THE DECISION** 

IAP2 Canada / AIP2 Canada - Pillars of P2

### What We Heard





- It is important that the GBS is aligned and coordinated with other City-led projects and initiatives to achieve and realize sustainability and climate objectives and targets.
- The GBS should be inspired by standards for development in other municipalities and best practices for climate resilient and sustainable development, while uniquely tailored to the context in Hamilton.
- The GBS must balance different priorities for various interested parties including the City, the development industry, community partners, and the public.

The metrics must be realistic and achievable to advance the City's sustainability priorities while balancing continued growth and development that contributes to new housing opportunities and employment.



- There are many different environmental related priorities that may be advanced through the GBS, including a focus on clean air and water, climate change adaptation, waste reduction, adaptive re-use, bird-friendly development, dark sky compliance, and drought tolerant and native plant species, among others.
- Incentivising the GBS is an important consideration for implementation, in particular to achieve the Tier 2 Metrics, which are voluntary.
- Clarity, simplicity, and flexibility of the GBS is important for effective interpretation, administration, and implementation for both the City and the development industry.
- The GBS should be regularly reviewed and updated to ensure it remains relevant and responsive to Hamilton's sustainability priorities.





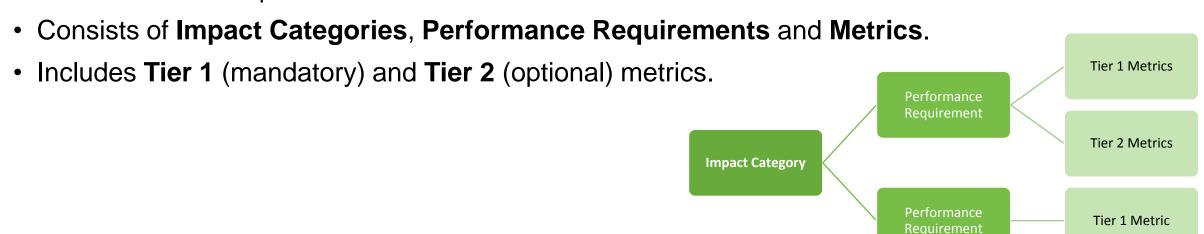


### **GBS** Overview





- The City-Wide GBS is intended to apply to all site plan and plan of subdivisions applications
  within the City of Hamilton urban area.
- Compliance with the GBS is expected for all new Part 3 and Part 9 building types, including:
  - Low-Density Residential;
  - Medium and High-Density Residential;
  - Mixed-Use;
  - Institutional;
  - Commercial; and
  - Industrial development.



# **GBS Impact Categories**

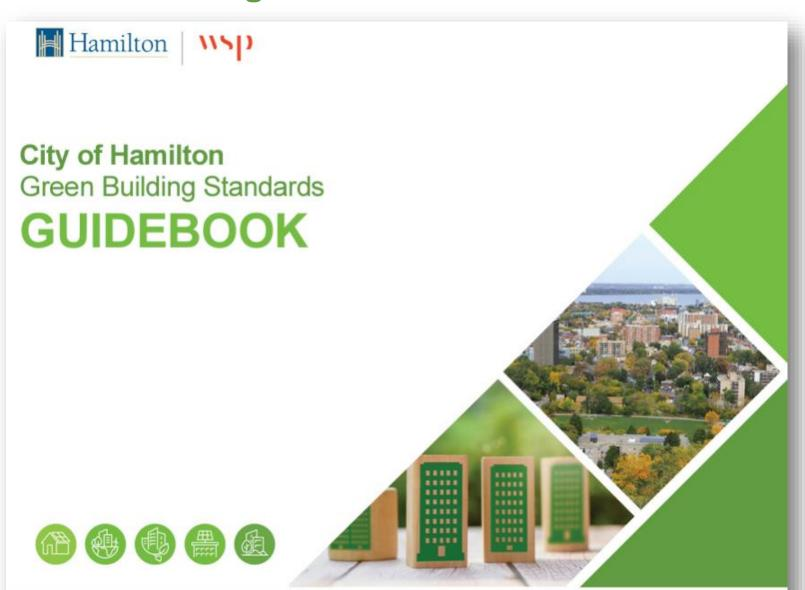




Energy and Carbon	Ecology and Biodiversity	Water	Waste Management and Materials	Community and Urban Design
Energy Performance	Native Species Planting	Reduced Water Use	Construction Waste Reduction and Management	Promotion of Public and Active Transportation
Embodied Carbon	Tree Planting	Benchmarking and Reporting	Operational Waste Reduction and Management	Services within Walking Distance
Refrigerant Leakage	Bird-Friendly Design	Water Metering	Material Reuse	Bicycle Facilities
Building Resilience	Light Pollution	Stormwater Management		Accessible Design
On-Site Renewables	Climate Positive Design			Urban Agriculture
District Energy				Heat Island Effect
Building Systems Commissioning				Community Sustainability Outreach
Air Tightness Testing				Celebration of Heritage and Culture
Energy Metering				
Benchmarking and Reporting				
Electric Vehicle Charging Infrastructure				
E-Bike Charging Infrastructure				







### **Purpose**

- Provides applicants with necessary information to comply with the GBS
- Informs the public on the specific requirements of the GBS
- Resource for City of Hamilton staff when reviewing GBS Applications





### **Example**

#### EB3 BIRD-FRIENDLY DESIGN

Intent: To prevent fatal collisions of birds with buildings.

Item#	Tier	Applicability	Metrics	Documentation	Details
EB3.1	Tier 1	All	<ul> <li>Design in accordance with the guidelines laid out in the Canadian Standards Association's (CSA) Bird-Friendly Building Design Standard A460<sup>1</sup>.</li> <li>Use a combination of Bird-Friendly Design strategies to treat at least 90% of the exterior glazing including transparent railings and barriers) located within the first 16 metres of the building above grade or to the height of the mature tree canopy, whichever is greater. Visual markers on the glass must meet the CSA Bird-Friendly Building Design Standard A460 guidelines<sup>1,2</sup>.</li> <li>Where there is glazing adjacent to green roofs and/or other rooftop vegetation, the bird collision mitigation strategy shall be applied to a height of 4 m from the surface of the green roof or the height of the adjacent mature vegetation, whichever is greater.</li> <li>Eliminate all fly-through effects (e.g., glass corners, parallel glass) and other traps from building design or use specified bird-safe glass or integrated protection measures.</li> </ul>	SPA Submission  Elevation drawings demonstrating the location of bird-friendly strategies and calculations demonstrating metric requirements will be achieved.  Details or specifications and drawings indicating treated area, type of treatment, density of visual markers, etc.	<ol> <li>Refer to the <u>CSA Bird-Friendly Design Standard A460</u> for detailed requirements.</li> <li>Bird-Friendly Design Strategies may include:         <ul> <li>Visual patterns on glass</li> <li>Visual markers provided on the glass of proposed buildings with spacing no greater than 50 millimeters by 50 millimeters</li> <li>Window films</li> <li>Fenestration patterns</li> </ul> </li> <li>In April 2022, the City of Hamilton became the 6<sup>th</sup> certified <u>Bird Friendly City</u> in Canada. As part of this commitment, the City has as taken steps to reduce threats to wild birds, conserve bird habitat, and educate the public about birds.</li> </ol>
EB3.2	Tier 1	All	Ground-level ventilation grates have a porosity of less than 20 mm X 20 mm (or 10 mm X 40 mm).	SPA Submission     Site plan, or other documentation indicating the location and porosity of any ground-level ventilation grates.	





### **Item #:** For quick reference to specific requirement

<u></u>					
Item #	Tier	Applicability	Metrics	Documentation	Details
EB3.1	Tier 1	All	<ul> <li>Design in accordance with the guidelines laid out in the Canadian Standards Association's (CSA) Bird-Friendly Building Design Standard A460<sup>1</sup>.</li> <li>Use a combination of Bird-Friendly Design strategies to treat at least 90% of the exterior glazing including transparent railings and barriers) located within the first 16 metres of the building above grade or to the height of the mature tree canopy, whichever is greater. Visual markers on the glass must meet the CSA Bird-Friendly Building Design Standard A460 guidelines<sup>1,2</sup>.</li> <li>Where there is glazing adjacent to green roofs and/or other rooftop vegetation, the bird collision mitigation strategy shall be applied to a height of 4 m from the surface of the green roof or the height of the adjacent mature vegetation, whichever is greater.</li> <li>Eliminate all fly-through effects (e.g., glass corners, parallel glass) and other traps from building design or use specified bird-safe glass or integrated protection measures.</li> </ul>	SPA Submission     Elevation drawings demonstrating the location of bird-friendly strategies and calculations demonstrating metric requirements will be achieved.     Details or specifications and drawings indicating treated area, type of treatment, density of visual markers, etc.	1. Refer to the CSA Bird-Friendly Design Standard A460 for detailed requirements.  2. Bird-Friendly Design Strategies may include:
EB3.2	Tier 1	All	Ground-level ventilation grates have a porosity of less than 20 mm X 20 mm (or 10 mm X 40 mm).	SPA Submission     Site plan, or other documentation indicating the location and porosity of any ground-level ventilation grates.	





Tier: Tier 1 (Mandatory) or Tier 2 (Optional)

	<b>\</b>				
Item #	Tier	Applicability	Metrics	Documentation	Details
EB3.1	Tier 1	All	<ul> <li>Design in accordance with the guidelines laid out in the Canadian Standards Association's (CSA) Bird-Friendly Building Design Standard A460<sup>1</sup>.</li> <li>Use a combination of Bird-Friendly Design strategies to treat at least 90% of the exterior glazing including transparent railings and barriers) located within the first 16 metres of the building above grade or to the height of the mature tree canopy, whichever is greater. Visual markers on the glass must meet the CSA Bird-Friendly Building Design Standard A460 guidelines<sup>1,2</sup>.</li> <li>Where there is glazing adjacent to green roofs and/or other rooftop vegetation, the bird collision mitigation strategy shall be applied to a height of 4 m from the surface of the green roof or the height of the adjacent mature vegetation, whichever is greater.</li> <li>Eliminate all fly-through effects (e.g., glass corners, parallel glass) and other traps from building design or use specified bird-safe glass or integrated protection measures.</li> </ul>	SPA Submission     Elevation drawings demonstrating the location of bird-friendly strategies and calculations demonstrating metric requirements will be achieved.     Details or specifications and drawings indicating treated area, type of treatment, density of visual markers, etc.	1. Refer to the CSA Bird-Friendly Design Standard A460 for detailed requirements.  2. Bird-Friendly Design Strategies may include:
EB3.2	Tier 1	All	Ground-level ventilation grates have a porosity of less than 20 mm X 20 mm (or 10 mm X 40 mm).	<ul> <li>SPA Submission</li> <li>Site plan, or other documentation indicating the location and porosity of any ground-level ventilation grates.</li> </ul>	





Applicability: indicates development types required to meet specific metric (Part 3, Part 9, or All)

		<u> </u>			
Item #	Tier	Applicability	Metrics	Documentation	Details
EB3.1	Tier 1	All	<ul> <li>Design in accordance with the guidelines laid out in the Canadian Standards Association's (CSA) Bird-Friendly Building Design Standard A460¹.</li> <li>Use a combination of Bird-Friendly Design strategies to treat at least 90% of the exterior glazing including transparent railings and barriers) located within the first 16 metres of the building above grade or to the height of the mature tree canopy, whichever is greater. Visual markers on the glass must meet the CSA Bird-Friendly Building Design Standard A460 guidelines¹.².</li> <li>Where there is glazing adjacent to green roofs and/or other rooftop vegetation, the bird collision mitigation strategy shall be applied to a height of 4 m from the surface of the green roof or the height of the adjacent mature vegetation, whichever is greater.</li> <li>Eliminate all fly-through effects (e.g., glass corners, parallel glass) and other traps from building design or use specified bird-safe glass or integrated protection measures.</li> </ul>	<ul> <li>SPA Submission</li> <li>Elevation drawings demonstrating the location of bird-friendly strategies and calculations demonstrating metric requirements will be achieved.</li> <li>Details or specifications and drawings indicating treated area, type of treatment, density of visual markers, etc.</li> </ul>	<ol> <li>Refer to the <u>CSA Bird-Friendly Design Standard A460</u> for detailed requirements.</li> <li>Bird-Friendly Design Strategies may include:         <ul> <li>Visual patterns on glass</li> <li>Visual markers provided on the glass of proposed buildings with spacing no greater than 50 millimeters by 50 millimeters</li> <li>Window films</li> <li>Fenestration patterns</li> </ul> </li> <li>In April 2022, the City of Hamilton became the 6<sup>th</sup> certified <u>Bird Friendly City</u> in Canada. As part of this commitment, the City has as taken steps to reduce threats to wild birds, conserve bird habitat, and educate the public about birds.</li> </ol>
EB3.2	Tier 1	All	<ul> <li>Ground-level ventilation grates have a porosity of less than 20 mm X 20 mm (or 10 mm X 40 mm).</li> </ul>	<ul> <li>SPA Submission</li> <li>Site plan, or other documentation indicating the location and porosity of any ground-level ventilation grates.</li> </ul>	





### **Metrics:** complete description of a compliance

			▼		
Item #	Tier	Applicability	Metrics	Documentation	Details
EB3.1	Tier 1	All	<ul> <li>Design in accordance with the guidelines laid out in the Canadian Standards Association's (CSA) Bird-Friendly Building Design Standard A460¹.</li> <li>Use a combination of Bird-Friendly Design strategies to treat at least 90% of the exterior glazing including transparent railings and barriers) located within the first 16 metres of the building above grade or to the height of the mature tree canopy, whichever is greater. Visual markers on the glass must meet the CSA Bird-Friendly Building Design Standard A460 guidelines¹.².</li> <li>Where there is glazing adjacent to green roofs and/or other rooftop vegetation, the bird collision mitigation strategy shall be applied to a height of 4m from the surface of the green roof or the height of the adjacent mature vegetation, whichever is greater.</li> <li>Eliminate all fly-through effects (e.g., glass corners, parallel glass) and other traps from building design or use specified bird-safe glass or integrated protection measures.</li> </ul>	<ul> <li>SPA Submission</li> <li>Elevation drawings demonstrating the location of bird-friendly strategies and calculations demonstrating metric requirements will be achieved.</li> <li>Details or specifications and drawings indicating treated area, type of treatment, density of visual markers, etc.</li> </ul>	<ol> <li>Refer to the CSA Bird-Friendly Design Standard A460 for detailed requirements.</li> <li>Bird-Friendly Design Strategies may include:         <ul> <li>Visual patterns on glass</li> <li>Visual markers provided on the glass of proposed buildings with spacing no greater than 50 millimeters by 50 millimeters</li> <li>Window films</li> <li>Fenestration patterns</li> </ul> </li> <li>In April 2022, the City of Hamilton became the 6<sup>th</sup> certified Bird Friendly City in Canada. As part of this commitment, the City has as taken steps to reduce threats to wild birds, conserve bird habitat, and educate the public about birds.</li> </ol>
EB3.2	Tier 1	All	Ground-level ventilation grates have a porosity of less than 20 mm X 20 mm (or 10 mm X 40 mm).	<ul> <li>SPA Submission</li> <li>Site plan, or other documentation indicating the location and porosity of any ground-level ventilation grates.</li> </ul>	





**Documentation:** submittal to be provided at Draft Plan of Subdivision, Site Plan or Post-Construction

Item #	Tier	Applicability	Metrics	Documentation	Details
EB3.1	Tier 1	All	<ul> <li>Design in accordance with the guidelines laid out in the Canadian Standards Association's (CSA) Bird-Friendly Building Design Standard A460¹.</li> <li>Use a combination of Bird-Friendly Design strategies to treat at least 90% of the exterior glazing including transparent railings and barriers) located within the first 16 metres of the building above grade or to the height of the mature tree canopy, whichever is greater. Visual markers on the glass must meet the CSA Bird-Friendly Building Design Standard A460 guidelines¹²².</li> <li>Where there is glazing adjacent to green roofs and/or other rooftop vegetation, the bird collision mitigation strategy shall be applied to a height of 4 m from the surface of the green roof or the height of the adjacent mature vegetation, whichever is greater.</li> <li>Eliminate all fly-through effects (e.g., glass corners, parallel glass) and other traps from building design or use specified bird-safe glass or integrated protection measures.</li> </ul>	SPA Submission  Elevation drawings demonstrating the location of bird-friendly strategies and calculations demonstrating metric requirements will be achieved.  Details or specifications and drawings indicating treated area, type of treatment, density of visual markers, etc.	<ol> <li>Refer to the <u>CSA Bird-Friendly Design Standard A460</u> for detailed requirements.</li> <li>Bird-Friendly Design Strategies may include:         <ul> <li>Visual patterns on glass</li> <li>Visual markers provided on the glass of proposed buildings with spacing no greater than 50 millimeters by 50 millimeters</li> <li>Window films</li> <li>Fenestration patterns</li> </ul> </li> <li>In April 2022, the City of Hamilton became the 6<sup>th</sup> certified <u>Bird Friendly City</u> in Canada. As part of this commitment, the City has as taken steps to reduce threats to wild birds, conserve bird habitat, and educate the public about birds.</li> </ol>
EB3.2	Tier 1	All	Ground-level ventilation grates have a porosity of less than 20 mm X 20 mm (or 10 mm X 40 mm).	SPA Submission     Site plan, or other documentation indicating the location and porosity of any ground-level ventilation grates.	





Details: guidance and links to external resources and related City of Hamilton references

					·
Item #	Tier	Applicability	Metrics	Documentation	Details
EB3.1	Tier 1	All	<ul> <li>Design in accordance with the guidelines laid out in the Canadian Standards Association's (CSA) Bird-Friendly Building Design Standard A460¹.</li> <li>Use a combination of Bird-Friendly Design strategies to treat at least 90% of the exterior glazing including transparent railings and barriers) located within the first 16 metres of the building above grade or to the height of the mature tree canopy, whichever is greater. Visual markers on the glass must meet the CSA Bird-Friendly Building Design Standard A460 guidelines¹.².</li> <li>Where there is glazing adjacent to green roofs and/or other rooftop vegetation, the bird collision mitigation strategy shall be applied to a height of 4 m from the surface of the green roof or the height of the adjacent mature vegetation, whichever is greater.</li> <li>Eliminate all fly-through effects (e.g., glass corners, parallel glass) and other traps from building design or use specified bird-safe glass or integrated protection measures.</li> </ul>	SPA Submission  Elevation drawings demonstrating the location of bird-friendly strategies and calculations demonstrating metric requirements will be achieved.  Details or specifications and drawings indicating treated area, type of treatment, density of visual markers, etc.	<ol> <li>Refer to the <u>CSA Bird-Friendly Design Standard A460</u> for detailed requirements.</li> <li>Bird-Friendly Design Strategies may include:         <ul> <li>Visual patterns on glass</li> <li>Visual markers provided on the glass of proposed buildings with spacing no greater than 50 millimeters by 50 millimeters</li> <li>Window films</li> <li>Fenestration patterns</li> </ul> </li> <li>In April 2022, the City of Hamilton became the 6<sup>th</sup> certified <u>Bird Friendly City</u> in Canada. As part of this commitment, the City has as taken steps to reduce threats to wild birds, conserve bird habitat, and educate the public about birds.</li> </ol>
EB3.2	Tier 1	All	Ground-level ventilation grates have a porosity of less than 20 mm X 20 mm (or 10 mm X 40 mm).	SPA Submission     Site plan, or other documentation indicating the location and porosity of any ground-level ventilation grates.	

### **Example**







### **Purpose**

- Applicant to complete with information to demonstrate compliance with the GBS
- Support City of Hamilton staff when reviewing for compliance with GBS Applications





**Met:** applicant to indicate if they met the requirements (Y/N) or if it is not applicable (N/A)

Item	Tier	Applicability	Metrics	Met	Docum	nentation	Comments
#					SPA Submission	Post Construction Submission	(Description of Compliance)
EC2.1	Tier 1	Part 9	Conduct a Materials Emissions     Assessment using BEAM (Building     Emissions Accounting for Materials     tool), or an equivalent tool, to     measure A1-A3, stage emissions     for all structural, enclosure, and     major finishes (cladding, flooring,     ceilings, interior wall sheathing).	- •	An Embodied Carbon report declaring the materials that are anticipated to be used and the estimated total embodied carbon emissions of these materials.		
EC2.2	Tier 1	Part 3	Conduct a whole building life cycle assessment (LCA) of the building's structure and envelope in accordance with the CaGBC Zero Carbon Building Standard v3 methodology. Report embodied carbon for the following life cycle stages: A1-A5, B1-B5, and C1-C4.	- ·	An Embodied Carbon report declaring the materials that are anticipated to be used and the estimated total embodied carbon emissions of these materials.		
EC2.3	Tier 2	All	Demonstrate a minimum 5% reduction in embodied carbon compared to a baseline building.	- ·	An Embodied Carbon report declaring the materials that are anticipated to be used, the estimated total embodied carbon emissions of these materials, and the achieved embodied reduction compared to a baseline building.		





**Documentation:** check box for each required submittal to be provided at Draft Plan of Subdivision, Site Plan or Post-Construction

Item	Tier	Applicability	Metrics	Met	Docum	nentation	Comments
#					SPA Submission	Post Construction Submission	(Description of Compliance)
EC2.1	Tier 1	Part 9	Conduct a Materials Emissions Assessment using BEAM (Building Emissions Accounting for Materials tool), or an equivalent tool, to measure A1-A3, stage emissions for all structural, enclosure, and major finishes (cladding, flooring, ceilings, interior wall sheathing).		An Embodied Carbon report declaring the materials that are anticipated to be used and the estimated total embodied carbon emissions of these materials.		
EC2.2	Tier 1	Part 3	Conduct a whole building life cycle assessment (LCA) of the building's structure and envelope in accordance with the CaGBC Zero Carbon Building Standard v3 methodology. Report embodied carbon for the following life cycle stages: A1-A5, B1-B5, and C1-C4.	- •	An Embodied Carbon report declaring the materials that are anticipated to be used and the estimated total embodied carbon emissions of these materials.		
EC2.3	Tier 2	All	Demonstrate a minimum 5% reduction in embodied carbon compared to a baseline building.		An Embodied Carbon report declaring the materials that are anticipated to be used, the estimated total embodied carbon emissions of these materials, and the achieved embodied reduction compared to a baseline building.		





Comments: open text space for applicant to provide a brief description of compliance

Item	Tier	Applicability	Metrics	Met	Documentation		Comments
#					SPA Submission	Post Construction Submission	(Description of Compliance)
EC2.1	Tier 1	Part 9	Conduct a Materials Emissions     Assessment using BEAM (Building     Emissions Accounting for Materials     tool), or an equivalent tool, to     measure A1-A3, stage emissions     for all structural, enclosure, and     major finishes (cladding, flooring,     ceilings, interior wall sheathing).		An Embodied Carbon report declaring the materials that are anticipated to be used and the estimated total embodied carbon emissions of these materials.		
EC2.2	Tier 1	Part 3	Conduct a whole building life cycle assessment (LCA) of the building's structure and envelope in accordance with the CaGBC Zero Carbon Building Standard v3 methodology. Report embodied carbon for the following life cycle stages: A1-A5, B1-B5, and C1-C4.	- •	An Embodied Carbon report declaring the materials that are anticipated to be used and the estimated total embodied carbon emissions of these materials.		
EC2.3	Tier 2	All	Demonstrate a minimum 5% reduction in embodied carbon compared to a baseline building.	- •	An Embodied Carbon report declaring the materials that are anticipated to be used, the estimated total embodied carbon emissions of these materials, and the achieved embodied reduction compared to a baseline building.		







Next Steps: Implementation & Incentives

# **Next Steps: Implementation & Incentives**





In 2025 staff will return to Planning Committee with a plan for implementation.



Conversations with interested parties and staff will continue to inform the implementation plan.



A 2 year 'pilot' period will act as a period of increased monitoring to inform updates to the implementation process and the Green Building Standards.



Incentives will be explored through the implementation plan process.



# THANK YOU FOR ATTENDING

THE CITY OF HAMILTON PLANNING COMMITTEE