PED20109(g)

Public Bike Share Program Phased Procurement Process

Sustainable Operations Model & Funding Update

April 9, 2025





Direction to Staff

675

This presentation **PED20109(g)** is a follow-up to the deferred report **PED20109(f)** presented to General Issues Committee on December 4, 2024.

That Report PED20109(f), respecting Public Bike Share Program Phased Procurement Process – Sustainable Operations Model and Funding be DEFERRED to a Q1 2025 General Issues Committee meeting when staff can provide an information report with additional information on:

- a) The current and future operation of Hamilton Bikeshare Program including ridership trends
- b) Costs associated with current and future growth plans including detailed financial statements of Hamilton Bikeshare (including a confidential financial appendix)





Current Situation





Hamilton

On March 30, 2022, Council approved a partnership agreement with Hamilton Bike Share Inc. to operate the City-owned bike share assets, where the City provides contributions for the bike share operations.

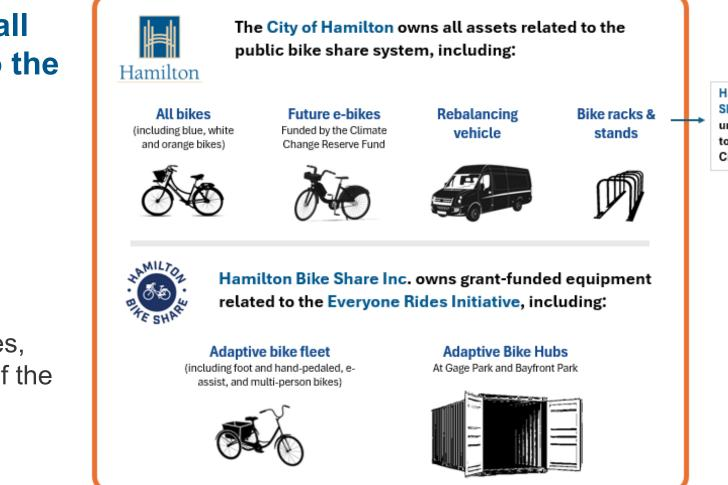
- Report PED20109(f) recommends a two-year contract extension with Hamilton Bike Share Inc. to operate the public bike share transit program for 2026-27
- The original agreement supports and operates 900 bikes, which is proposed to increase to 1,000 bikes to meet growing demand for bike share and provide the required maintenance for the aging assets.

Bikeshare Asset Ownership



The City of Hamilton owns all bike share assets related to the public bike share system, including:

- Bikes
- Controllers
- Signage
- Hub racks, and
- Balancing equipment and vehicles, which HBSI operates on behalf of the City.



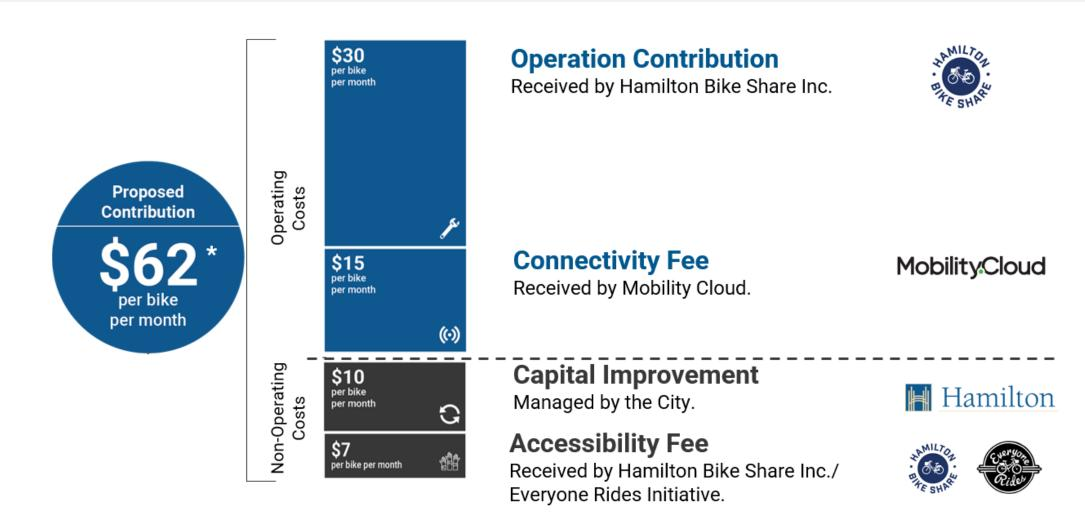


PED20109(g): Public Bike Share Program Phased Procurement Process April 9, 2025

Hamilton Bike Share Inc. is under contract to operate the City's assets.

Clarity on the Proposed Funding in PED20109(f)





* Maximum contribution

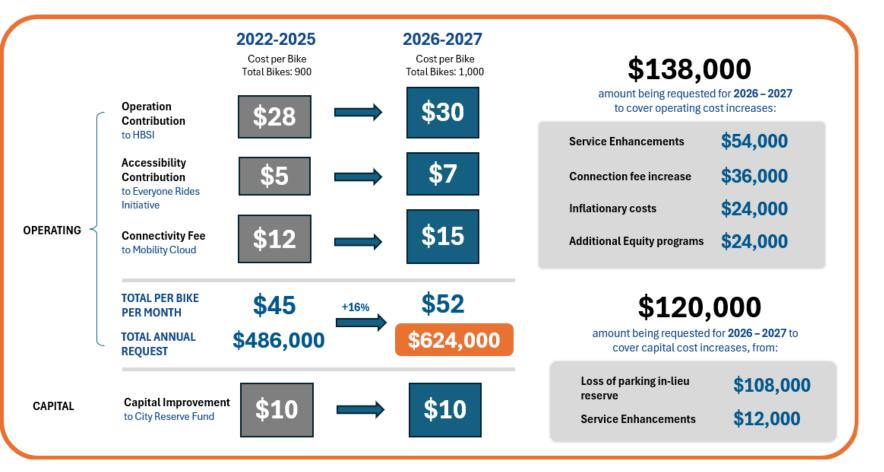


Proposed Funding Breakdown and Fee Increase



A 25% increase to the City's contribution is recommended

- Supports an increase up to 1,000 operational bikes.
- Total fee increase represents an increase of \$7 per bike, per month.





3. Additional Supporting Information (Appendix B) 🚳

Bike share operating costs projected to 2027 demonstrates a continued sustainable trajectory for the program with the recommended funding in PED20109(f).

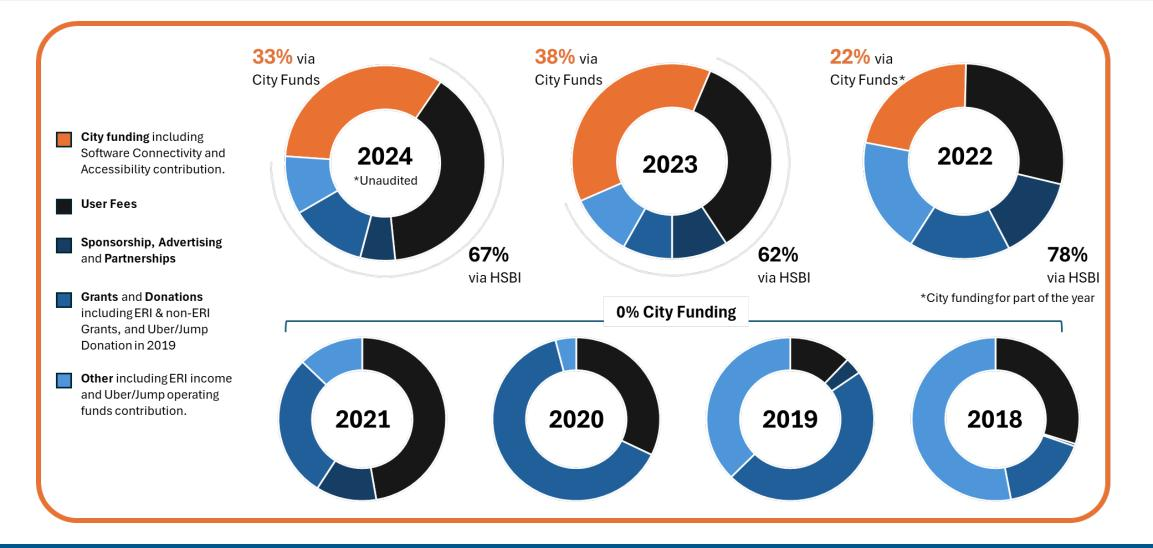
	2023 - Audited	2024 - Unaudited	2025 - Projected	2026 - Projected	2027 - Projected
Estimated Revenue	\$ 978,000	\$ 1,070,000	\$1,600,000	\$1,740,000	\$1,780,000
Estimated Expenses	982,000	1,115,000	1,550,000	1,730,000	1,830,000
Operating Surplus (Deficit)	(\$4,000)	(\$84,000)	\$50,000	\$11,000	(\$53,000)

Adapted from Confidential Appendix B.



Bikeshare Funding Sources by Year







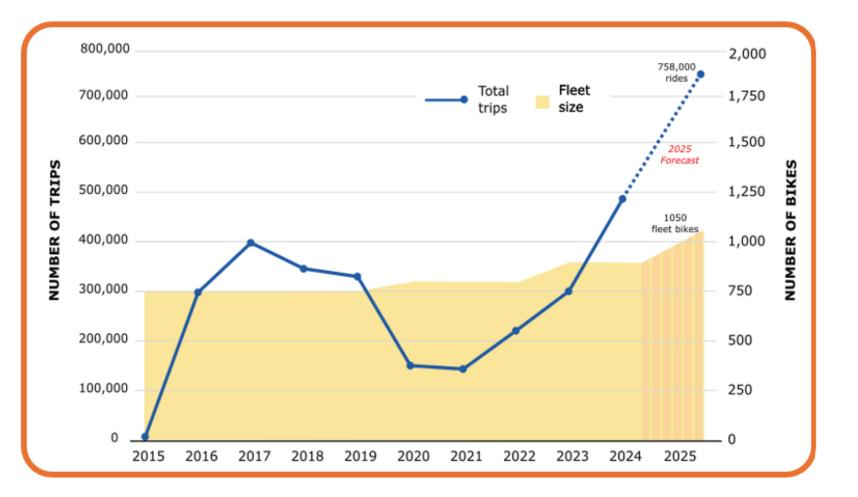
Growth in Bikeshare Fleet and Trips



Hamilton Bike Share has over 32,000 active members, with over 900 bicycles in operation.

- Bikeshare surpassed the 300,000 ride threshold in 2023 and logged nearly 500,000 rides in 2024.
- Rides are projected to
 increase significantly in 2025

amilton

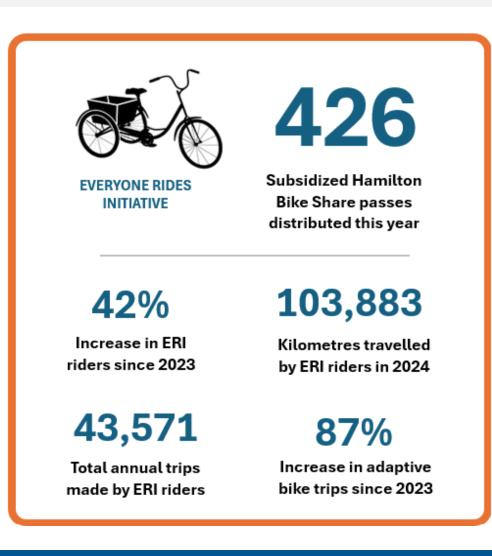


Everyone Rides Initiative Ridership Growth

65

The Everyone Rides Initiative is one of the most successful bike share equity programs in North America.

- The program has seen year-on-year growth, with 2024 being its most successful year.
- The program provides cycle training, newcomer programs, affordable access, alternative payment options, group rides and other resources.



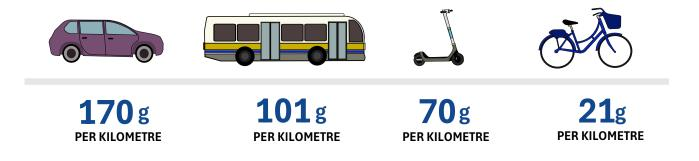


VKT and GHG Reduction by Bikeshare

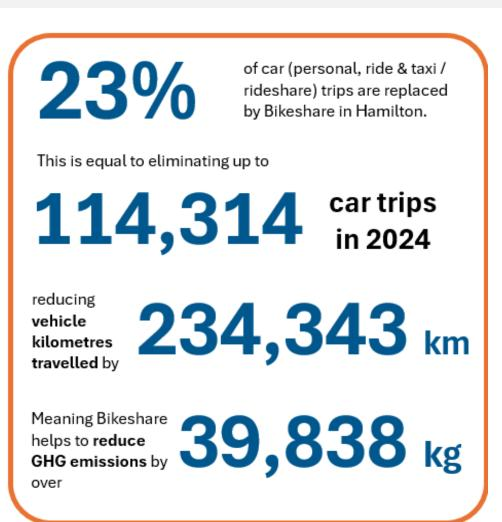


Bike Share produces the least carbon emissions per passenger kilometre compared to other modes.

In 2024, Bike Share trips reduced VKT by over 230,000 kilometres, and GHG emissions by nearly 40,000 kilograms.



milton



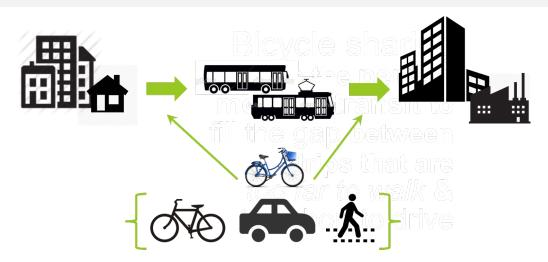
Bikeshare is a complement to transit



Bike Share hubs were designed to feed transit stops

Trips that are too far to walk but too close to drive can deter people from getting to bus stops and GO stations. Bike share fills this gap.

nilton



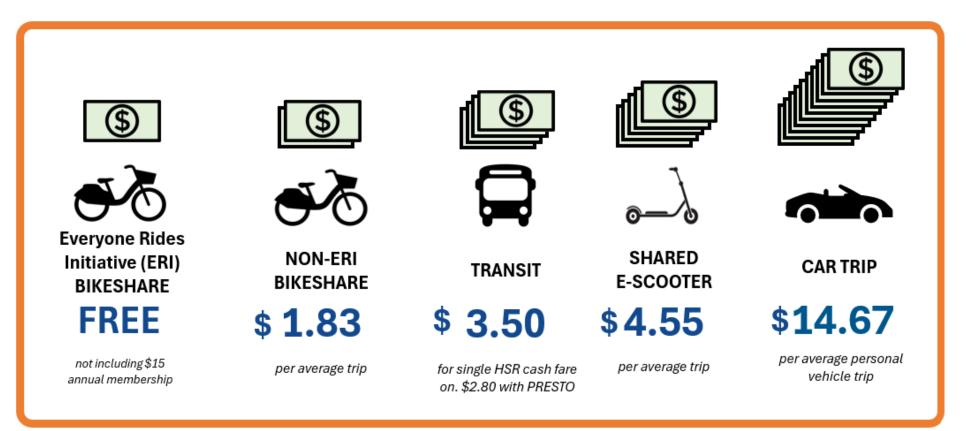
810/6 & 410/6 of users use bikeshare as a form of transportation. 410/6 of users use bikeshare to connect to HSR and GO Transit services.



Mode Cost Comparison



Bike Share is the least expensive mode per average trip in Hamilton.





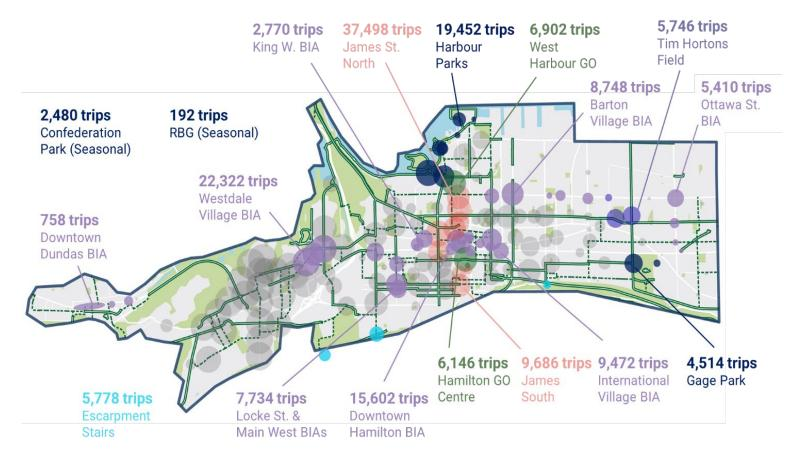
Attraction to Local Business



Bikeshare was designed to serve local businesses, transit, event spaces and other tourist destinations.

Trips starting and ending in major business areas and destinations suggest that Bikeshare encourages patronage at local businesses.

Hamilton



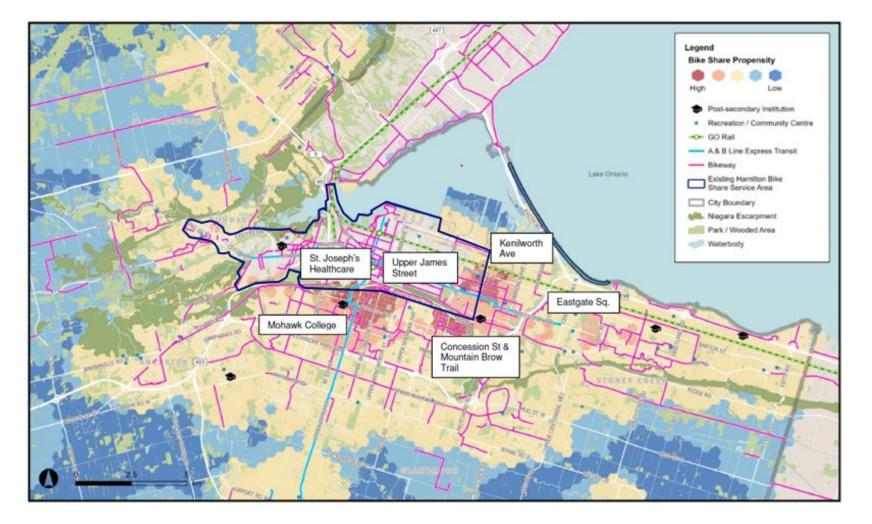
Bike Share and Micromobility Program Expansion

The Bike Share system spans parts of Ward 13, Wards 1, 2, 3 and 4 (to Kenilworth) and Ward 5 (Confederation Park)

- Future growth plans (5 to 10 years) will be guided by the Future Micromobility Study, 2025-2026.
- Key areas of growth are in Ward 6, 7, 8 and parts of 9 as well as the urban centres of the former municipalities

Hamilton

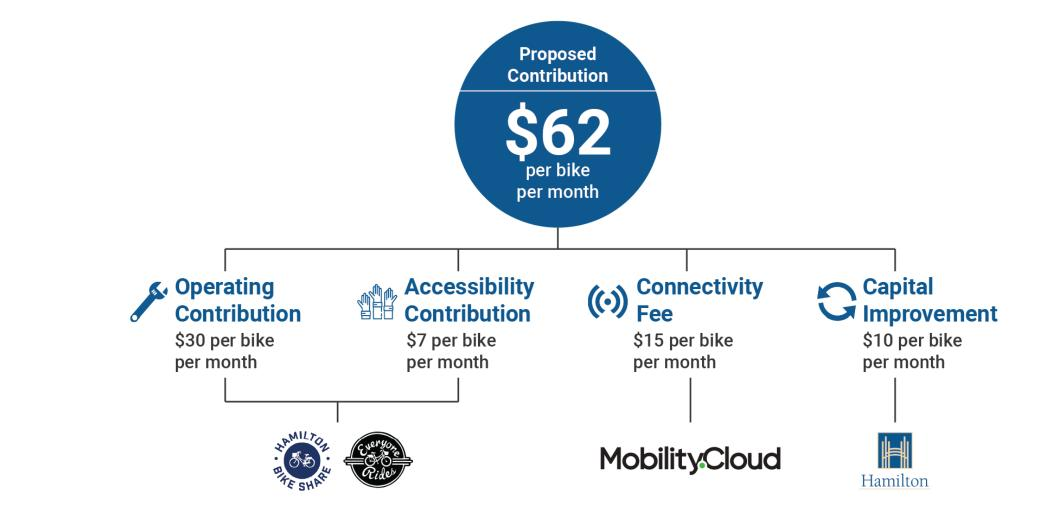
15





Summary





* Maximum contribution

16 Hamilton

Thank-you and Questions













PED20109(g): Public Bike Share Program Phased Procurement Process

April 9, 2025